

Destinations and Remuneration of 1997 Bachelor's Degree Graduates

(STATISTICS)



CAREERS EDUCATION AND PLACEMENT CENTRE

DESTINATIONS AND REMUNERATION OF 1997 BACHELOR'S DEGREE GRADUATES

(STATISTICS)

(Including job nature, job satisfaction, job lead source, job hopping, further studies, and other information)

by

Nelson Yip Executive Officer

| The analysis is based on information provided by the respondents, and the Careers Education & Placement Centre should not be held responsible for any errors arising therefrom. |
|--|
| No part of this report may be reproduced, in any form or by whatever means, without written permission from the Director of the Careers Education and Placement Centre, The University of Hong Kong. |

TABLE OF CONTENTS

| | | Page |
|-----|--|-------|
| 1. | Employment Situation by Curriculum | 1 |
| 2. | Distribution by Employment Sector & Nature of Business | 2-3 |
| 3. | Distribution by Occupation | 4-12 |
| 4. | Monthly Income by Employment Sector | 13 |
| 5. | Monthly Income by Occupation | 14-17 |
| 6. | Basic Monthly Salary/Gross Monthly Income by Curriculum | 18 |
| 7. | Qualifications Required by Occupation | 19 |
| 8. | Non-Graduate Appointments by Job Nature | 20-26 |
| 9. | Job Satisfaction - By Curriculum | 27 |
| 10. | Job Satisfaction - Evaluation on Various Job Factors | 28-29 |
| 11. | Job Satisfaction - Graduate Appointments vs. Non-Graduate Appointments | 30 |
| 12. | Time Taken to Receive First Job Offer - by Curriculum | 31-32 |
| 13. | Number of Job Offers Obtained | 33 |
| 14. | Job Lead Source (First Job) | 34 |
| 15. | Success in Getting Job Offers from CEPC Advertisements | 35 |
| 16. | Number of Full-time Jobs Held | 36 |
| 17. | Chief Reasons for Changing Employer | 37 |
| 18. | Usual Place of Work by Employment Sector | 38 |
| 19. | Work Involving Frequent Trips Outside Hong Kong | 39 |
| 20. | Relevance of Study to Work | 40 |
| 21. | Further Studies - Type of Course | 41 |
| 22. | Place of Further Studies | 42 |
| 23. | Source of Finance for Further Studies | 43 |

1. EMPLOYMENT SITUATION BY CURRICULUM (1997 BACHELOR'S DEGREE)

| Curriculum | Population | | ondents | 1 | F/T ployed | see | ployed king job | see | ployed king 'job | | ther dies | Ret | ration/ um to country | see | lot king I job |
|-------------------------------------|-------------------|-------------------|-----------------|----------------------------|------------------------|-----------------|-----------------------|-----------------|------------------------|---------------------|----------------|----------|-----------------------------|-----------------|----------------------|
| | | No. | Rate (%) | No. | % | No. | % | No. | % | No. | % | No. | % | No. | % |
| B.A.(Arch.Studies) | 69 (65) | 56 (50) | 81.2 (76.9) | 50 (47) | 89.3 (94.0) | | | | | 6 (3) | 10.7 (6.0) | | | | |
| B.Sc.(Surveying) | 55 (46) | 46 (41) | 83.6 (89.1) | 45 (40) | 97.8 (97.6) | | | | | (1) | (2.4) | 1 | 2.2 | | |
| B.A. | 556 (535) | 473 (462) | 85.1 (86.4) | 375 (394) | 79.3 (85.3) | 14 (11) | 3.0 (2.4) | 17 (13) | 3.6 (2.8) | 60 (40) | 12.7 (8.7) | 2 (2) | 0.4 (0.4) | 5 (2) | 1.1 (0.4) |
| B.D.S. | 36 (38) | 32 <i>(36)</i> | 88.9 (94.7) | 30 <i>(31)</i> | 93.8 (86.1) | 1 (2) | 3.1 <i>(5.6)</i> | (2) | (5.6) | | | 1 (1) | 3.1 (2.8) | | |
| B.Sc.(Comp.Sc.) | 78 (60) | 63 <i>(43)</i> | 80.8 (71.7) | 60 <i>(40)</i> | 95.2 (93.0) | | | | | 3 <i>(3)</i> | 4.8 (7.0) | | | | |
| B.Eng Civil & Structural | 101 (100) | 86 (85) | 85.1 (85.0) | 82 <i>(</i> 8 <i>2)</i> | 95.3 (96.5) | | | | | 3 <i>(3)</i> | 3.5 (3.5) | | | 1 | 1.2 |
| B.Eng Computer | 66 (67) | 57 (46) | 86.4 (68.7) | 40 <i>(45)</i> | 70.2 (97.8) | | | | | 17 <i>(1)</i> | 29.8 (2.2) | | | | |
| B.Eng Electrical & Electronic | 94 (104) | 87 (84) | 92.6 (80.8) | 76 (77) | 87.4 (91.7) | (2) | (2.4) | 1 | 1.1 | 10 (5) | 11.5 (6.0) | | | | |
| B.Eng E.E.S.E. | 13 <i>(17)</i> | 13 (13) | 100.0 (76.5) | 9 (12) | 69.2 (92.3) | | | | | 4 (1) | 30.8 (7.7) | | | | |
| B.Eng Industrial & Manufacturing | 78 (78) | 73 (61) | 93.6 (78.2) | 64 (56) | 87.7 (91.8) | 1 | 1.4 | 3 <i>(4)</i> | 4.1 (6.6) | 5 (1) | 6.8 (1.6) | | | | |
| Systems B.Eng Mechanical | 107 (115) | 90 (98) | 84.1 (85.2) | 77 (87) | 85.6 (88.8) | | | 2 (2) | 2.2 (2.0) | 11 <i>(9)</i> | 12.2 (9.2) | | | | |
| LL.B. | 144 (152) | 122 (138) | 84.7 (90.8) | 6 (4) | 4.9 (2.9) | (2) | (1.4) | 1 (1) | 0.8 | 115 <i>(129)</i> | 94.3 (93.5) | (1) | (0.7) | (1) | (0.7) |
| M.B.,B.S. | 153 (122) | 119 (98) | 77.8 (80.3) | 119 <i>(97)</i> | 100.0 <i>(99.0)</i> | | | | | | | (1) | (1.0) | | |
| B.Sc. | 467 (561) | 398 (420) | 85.2 (74.9) | 298 (304) | 74.9 (72.4) | 8 <i>(7)</i> | 2.0 (1.7) | 17 (7) | 4.3 (1.7) | 73 (97) | 18.3 (23.1) | (1) | (0.2) | 2 <i>(4)</i> | 0.5 (1.0) |
| B.B.A.(Acc. & Fin.) | 111 (88) | 98 (77) | 88.3 (87.5) | 93 (76) | 94.9 (98.7) | | | 4 | 4.1 | 1 (1) | 1.0 (1.3) | | | | |
| B.B.A. | 23 (33) | 19 (27) | 82.6 (81.8) | 19 <i>(</i> 25) | 100.0 (92.6) | | | | | (2) | (7.4) | | | | |
| B.Soc.Sc. | 141 (147) | 123 (134) | 87.2 (91.2) | 97 (118) | 78.9 (88.1) | 1 (2) | 0.8 (1.5) | 4 (1) | 3.3 (0.7) | 21 (12) | 17.1 (9.0) | | | (1) | (0.7) |
| B.S.W. | 78 (67) | 72 (60) | 92.3 (89.6) | 61 (52) | 84.7 (86.7) | 7 (5) | 9.7 (8.3) | 2 <i>(3)</i> | 2.8 (5.0) | 1 | 1.4 | | | 1 | 1.4 |
| B.Econ. | 135 (155) | 116 (120) | 85.9 (77.4) | 108 (111) | 93.1 (92.5) | (3) | (2.5) | 1 (1) | 0.9 (0.8) | 7 (5) | 6.0 (4.2) | | | | |
| B.Sc.(Sp. & Hear.) | 19 (14) | 18 (12) | 94.7 (85.7) | 18 (11) | 100.0 (91.7) | | | | | (a) | (8.3) | | | | |
| B.Ed.(Primary Ed.) | 43 (40) | 32 <i>(33)</i> | 74.4 (82.5) | 28 (33) | 87.5 (100.0) | 3 | 9.4 | | | | | | | 1 | 3.1 |
| B.Sc. (Biomed.Sc.) | 1 (1) | (1) | (100.0) | (1) | (100.0) | | | | | | | | | | |
| B.Ed. (Lang. Ed.) | 29 | 27 | 93.1 | 27 | 100,0 | | | | | | | | | | |
| B.Finance | 40 | 35 | 87.5 | 30 | 85.7 | 2 | 5.7 | 1 | 2.9 | 2 | 5.7 | | | | |
| B.Sc. (Actur. Sc.) | 17 | 17 | 100.0 | 17 | 100 | | | | | | | | | | |
| TOTAL | 2654 (2605) | 2272 (2139) | 85.6 (82.1) | 1829 (1743) | 80.5 (81.5) | 37 (34) | 1.6 (1.6) | 53 (34) | 2.3 (1.6) | 339 (314) | 14.9 (14.7) | 4 (6) | 0.2 (0.28) | 10 (8) | 0.4 (0.4) |

2. DISTRIBUTION BY EMPLOYMENT SECTOR & NATURE OF BUSINESS (1997 BACHELOR'S DEGREE)

| Employment | I | т | B.A. | B.Sc. | 1 | B.Sc. | | Comp. | | | | | | ι | B.B.A. | | B.Soc. | | | B.Sc. | B.Ed. | B.Ed. | | B.Sc. | | |
|------------------------|---|---------------|------------|--------|--------------|------------|--------|------------|------------|----------|------------|------------|--------|--------------|------------|--------|------------|--------------|------------|-------------|--------------|--------------|------------|------------|---------------|----------------|
| Sector | Nature of Business | Total | (A S.) | (Sur.) | B.A. | (C.Sc.) | C.E. | E. | | E E.S.E. | | ME. | LL B. | B.Sc. | (A & F) | B B.A. | Sc. | B.S.W. | B.Econ | (S H.) | (Primary) | (Lang Ed.) | | (Actur.Sc) | | мв,вѕ |
| | | (%) | (%) | (%) | (%) | (%) | (%) | (%) | (%) | (%) | (%) | (%) | (%) | (%) | (%) | (%) | (%) | (%) | (%) | (%) | (%) | (%) | (%) | (%) | (%) | (%) |
| CIVIL SERVICE | Government Departments | 152 | | 11 | 33 | 5 | 25 | | 4 | | 1 | | 1 | 21 | 6 | 4 | 12 | 11 | 10 | 1 | 1 | 1 | 4 | 1 | | |
| | | (8.4) | | (24.4) | (8.9) | (8.3) | (30.5) | | (5.3) | | (1.6) | | (16.7) | (7.2) | (6.5) | (21.1) | (12.4) | (18.0) | (9.3) | (5.6) | (3.6) | (3.7) | (13.3) | (5.9) | | |
| EDUCATION | | 222 (12.2) | 2 (4.0) | | 96 (25.8) | | | 1 (2.5) | 2 (2.6) | | 1 (1.6) | | | 39 (13.3) | 1 (1.1) | | 8 (8.2) | 6 (9.8) | 8 (7.5) | 8 (44.4) | 26 (92.9) | 24 (88.9) | | | | |
| | Government Secondary Schools | 8 (0.4) | | | 5 (1.3) | | | ` ′ | , , | | , , | | | 1 (0.3) | | | | (16) | | | | 1 (3.7) | | | | |
| | Aided Secondary Schools | 102 | | | 58 (15.6) | | | | 2 (2.6) | | l (1.6) | | | 13 (4.4) | | | 2 (2.1) | 1 (1.6) | 5 (4.7) | | 2 (7 I) | 18 (66.7) | | | | |
| | Private Secondary Schools | 15 (0.8) | | | 6 (1.6) | | | | (=1:) | | (, | | | 4 (1.4) | | | , , | , , | 2 (1.9) | | 1 (3.6) | 2 (7.4) | | | | |
| | Pre-Vocational Schools/ Technical Institutes | 2 (0.1) | | | 2 (0.5) | | | | | | | | | | | | | | | | | | | | | |
| | Post-Secondary Colleges | 2 (0.1) | | | i (0.3) | | | | | | | | | | | | | 1 (1.6) | | | | | | | | |
| | Universities | 33 (1.8) | l (2.0) | | 10 (2.7) | | | | | | , | | | 15 (5.1) | | | 2 (2.1) | 2 (3.3) | 1 (0.9) | 1 (5.6) | | 1 (3.7) | | | | |
| | Primary Schools | 59 (3.2) | l (2.0) | | 14 (3.8) | | | 1 (2.5) | | | | | | 5 (1.7) | i (1.1) | | 4 (4.1) | 1 (1.6) | | 7 (38.9) | 23 (82.1) | 2 (7 4) | | | | |
| | Other Education Personnel n.e.c. (e.g. education method advisors) | (0.1) | | | | | | | | | | | | 1 (0.3) | | | | | | | | | | | | |
| COMMUNITY, SOCIAL & | | 217 (11.9) | | | 12 (3.2) | 2 (3.3) | | | | | | 2 (2.6) | | 7 (2.4) | | | 6 (6.2) | 27 (44.3) | 1 (0.9) | 9 (50.0) | | | 2 (6.7) | | 30 (100.0) | 119 (100.0) |
| PERSONAL SERVICES | Educational Services | 7 (0.4) | | | 3 (0.8) | | | | | | | | | 2 (0.7) | | | 1 (1.0) | 1 (1.6) | | | | | | | | |
| | Research & Scientific Institutions | 1 (0.1) | | | l (0,3) | | | | | | | | | | | | | | | | | | | | | |
| | Welfare Institutions/Social/ Community Services | 32 (1.8) | | | 2 (0.5) | 1 (1.7) | | | | | | | | 1 (0.3) | | | 2 (2.1) | 21 (34.4) | | 5 (27.8) | | | | | | |
| | Business/ Professional/ Labour/ Trade Associations | 8 (0.4) | | | | 1 (1.7) | | | | | | 1 (1.3) | | l (0.3) | | | 2 (2.1) | | l (0.9) | | | | 2 (6 7) | | | |
| | Cultural/ Recreational Services | 7 (0.4) | | | 5 (1.3) | | | | | | | l (1.3) | | | | | I (1.0) | | | | | | | | | |

| Employment | | | B.A. | B.Sc. | | B.Sc. | | Comp. | | | | T | | r | B.B.A. | 1 | B.Soc. | · | Ţ | B.Sc. | B Ed. | B.Ed. | Γ | B.Sc | 1 | <u> </u> |
|------------------------|---|-----------------|---------------|---------------|----------------|----------------|---------------|---------------|---------------|-----------------|---------------|---------------|--------------|----------------|----------------|---------------|---------------|---------------|----------------|---------------|------------------|---------------|---------------|---------------|---------------|-----------------------|
| Sector | Nature of Business | Total (%) | (A.S.) (%) | (Sur.) (%) | B.A. (%) | (C.Sc.) (%) | C.E. (%) | E. (%) | E.E (%) | E.E S E. (%) | I.E. (%) | M.E. (%) | LL B. (%) | B.Sc. (%) | (A & F) (%) | B.B.A. (%) | Sc. (%) | B.S.W. (%) | B.Econ. | (S.H.) (%) | (Primary) (%) | (Lang Ed. | B.Fin. (%) | (Actur.Sc) | B D.S (%) | M.B ,B.S |
| | Hospital/Medical/Dental Services | 161 (8.8) | (/*) | (/*) | (/8) | (/*) | (20) | (24) | (70) | (/8) | (76) | (70) | (70) | 3 (1.0) | (20) | (76) | (70) | 5 (8.2) | (78) | 4 (22.2) | (70) | (76) | (70) | (76) | 30 (100 0) | (%) 119 (100 0) |
| | Political Groups | 1 (0.1) | | | 1 (0.3) | | | | | | | | | | | | | | | | | | | | | |
| COMMERCE & INDUSTRY | | 1229 (67.5) | 48 (96.0) | 34 (75.6) | 231 (62.1) | 53 (88.3) | 57 (69.5) | 39 (97.5) | 70 (92.1) | 9 (100.0) | 62 (96.9) | 75 (97.4) | 5 (83.3) | 226 (77.1) | 86 (92.5) | 15 (78.9) | 71 (73.2) | 17 (27.9) | 88 (82.2) | | 1 (3.6) | 2 (7.4) | 24 (80.0) | 16 (94.1) | | |
| | Manufacturing | 192 (10.5) | | | 42 (11 3) | 5 (8.3) | 1 (1.2) | 3 (7.5) | 11 (14.5) | 2 (22.2) | 38 (59.4) | 18 (23.4) | | 50 (17.1) | 3 (3.2) | | 9 (9.3) | 8 (13 l) | 1 (0.9) | | | | 1 (3.3) | | | |
| | Electricity, Gas and Steam | 13 (0.7) | | | (0.3) | 1 (1.7) | 2 (2.4) | | 1 (1.3) | 3 (33 3) | | 2 (2.6) | | (0.3) | | | | | 1 (0.9) | | | | 1 (3.3) | | | |
| | Construction | 48 (2.6) | | 2 (4.4) |) (0.3) | 1 (1.7) | 4 (4.9) | | 2 (2.6) | 1 (11.1) | 4 (6.3) | 16 (20.8) | | 13 (4.4) | 1 (1.1) | | 1 (1.0) | l (1.6) | l (0.9) | | | | | | | |
| | Trading/Marketing/Retailing | 195 (10.7) | | | 60 (16.1) | 6 (10.0) | 2 (2.4) | 6 (15.0) | 3 (3.9) | | 9 (14.1) | 4 (5.2) | 1 (16.7) | 64 (21.8) | 3 (3.2) | 3 (15.8) | 12 (12.4) | 5 (8.2) | 16 (15.0) | | | 1 (3.7) | | | | |
| | Restaurants & Hotels | 5 (0.3) | | | 3 (0.8) | 1 (1.7) | | | | | | | | | | | l (1.0) | | | | | | | | | |
| • | Transport, Storage & Communication | 102 (5.6) | | | 23 (6.2) | 3 (5.0) | 3 (3.7) | 4 (10.0) | 24 (31.6) | 2 (22.2) | 2 (3.1) | 8 (10.4) | | 16 (5.5) | 3 (3.2) | 2 (10.5) | 9 (9.3) | | 2 (1.9) | | | | 1 (3 3) | | | |
| | Financial Institutions | 179 (9.8) | | l (2 2) | 23 (6.2) | 26 (43.3) | | 8 (20.0) | 9 (118) | | 1 (1.6) | 1 (1.3) | 1 (16.7) | 21 (7 2) | 10 (10 8) | 3 (15 8) | 16 (16.5) | 1 (1.6) | 41 (38.3) | | | | 17 (56.7) | | | |
| | Insurance | 40 (2.2) | | | 8 (2.2) | | | 1 (2 5) | | | | | | 12 (4.1) | | 1 (5.3) | 3 (3.1) | | 1 (0.9) | | | | | 14 (82 4) | | ı |
| | Real Estate | 48 (2 6) | | 13 (28.9) | 13 (3.5) | 1 (1.7) | | | 2 (2.6) | | | 1 (1.3) | 1 (16.7) | 10 (3.4) | | | 4 (4.1) | 1 (1.6) | 2 (1 9) | | | | | | | i |
| | Business Services | 214 (11.8) | | | 47 (12 6) | 7 (11.7) | | 14 (35 0) | 5 (6.6) | | 3 (4.7) | | 2 (33.3) | 21 (7.2) | 65 (69.9) | 6 (31.6) | 15 (15.5) | 1 (1.6) | 20 (18.7) | | l (3.6) | 1 (3.7) | 4 (13.3) | 2 (11.8) | | |
| | Engineering, Architectural & Technical Services | 175 (9.6) | 48 (96.0) | 18 (40,0) | 3 (0.8) | 1 (1.7) | 45 (54.9) | 3 (7.5) | 12 (15.8) | 1 (ILI) | 3 (4.7) | 24 (31.2) | | 15 (5.1) | | | 1 (10) | | l (0.9) | | | | | | | |
| | Not Elsewhere Classified | 18 (1.0) | | | 7 (1.9) | 1 (1.7) | | | 1 (1.3) | | 2 (3.1) | 1 (1.3) | | 3 (1.0) | 1 (1.1) | | | | 2 (1.9) | | | | | | | |
| | BASE | 1820 (100.0) | 50 (100.0) | 45 (100.0) | 372 (100.0) | 60 (100.0) | 82 (100 0) | 40 (100.0) | 76 (100.0) | 9 (100.0) | 64 (100.0) | 77 (100.0) | 6 (100.0) | 293 (100.0) | 93 (100.0) | 19 (100 0) | 97 (100.0) | 61 (100.0) | 107 (100.0) | 18 (100.0) | 28 (100.0) | 27 (100 0) | 30 (100 0) | 17 (100.0) | 30 (100.0) | 119 (100.0) |
| | Missing Cases | 9 | | | 3 | | | | | | | | | 5 | | | | | 1 | | | | | | | |
| | TOTAL | 1829 | 50 | 45 | 375 | 60 | 82 | 40 | 76 | 9 | 64 | 77 | 6 | 298 | 93 | 19 | 97 | 61 | 108 | 18 | 28 | 27 | 30 | 17 | 30 | 119 |

3. DISTRIBUTION BY OCCUPATION (1997 BACHELOR'S DEGREE)

| | T | B.A. | l ne | 1 | 2.0 | · | T - | | | | r | | | | ı | n.c. | | | D.0 | D.E.I | n | | | | |
|--|--------------|----------------|-----------------|------|------------------|------|-------------|------|----------|------|------|-------|-------|-------------------|---------|---------------|---------|---------|----------------|--------------------|--------------------|--------|---------------------|---------|--------------|
| Occupation | Total | D.A. (A.S.) | B.Sc. (Sur.) | B.A. | B.Sc. (C.Sc.) | C.E. | Comp. E. | E.E. | E.E S.E. | I.E. | M.E. | LL.B. | B.Sc. | B.B.A. (A & F) | BBA | B,Soc. Sc. | B.S.W. | B.Econ. | B.Sc (S.H.) | B Ed. (Primary) | B.Ed (Lang Ed.) | B.Fin | B.Sc. (Actur.Sc) | B.D S. | M.B.,B.S. |
| Cempanon | (%) | (%) | (%) | (%) | (%) | (%) | (%) | (%) | (%) | (%) | (%) | (%) | (%) | (%) | (%) | (%) | (%) | (%) | (%) | (%) | (Lang Ed.) | D.FIII | (Acidi.sc) | (%) | (%) |
| | 1 | | (,3) | (,,) | (7.9) | (/// | (,,, | (/4) | (/// | (,,, | (-) | (7.4) | (,,, | (1.4) | (/ | (1.5) | (7.9) | (14) | (, 4) | (1-7) | | | | (,,, | (7.0) |
| Physical & Life Scientists | 17 | | | | | | | | | | | | 17 | | | | | | | | | | | | ĺ |
| · | (0.9) | 1 | ļ | | | | | | | | | | (6.0) | | | | | | | | | | | | l |
| | | | | | | ĺ | | | | | | | | | | | | | | | | | | | ĺ |
| Chemists | 2 | | | | | | | | | | | | 2 | | | | | | | | | | | | İ |
| | (0.1) | | | | | | | | | | | | (0.7) | | | | | | | | | | | | ĺ |
| | | 1 | | | | | | | | | | | | | | | | | | | | | | | 1 |
| Environmental Protection Officers | 2 | | 1 | | | | | | | | | | 2 | | | | | | | | | | | | ĺ |
| 1 | (0.1) | | l | | | | | | | | | | (0.7) | | | | | | | | | | | | İ |
| | | 1 | | | | | | | | | | | | • | 1 | | | | | | | | | | |
| Physicists, Biologists & Geologists etc. | 13 | | } | | | | | | | | | | 13 | | | İ | | | | | | | | | |
| | (0.7) | |] | | | | | | | | | | (4.6) | | | | | | | İ | | | | | |
| | | | | | | | | | | | | | | | | | | | | | ļ | | ļ | | |
| Physical & Life Science | 12 | | | | | | | | | | | | 12 | | | 1 | | | | | | | | | |
| Technicians | (0.7) | | | | | | | | | | | | (4.2) | | | | | | | | | | | | |
| | () | | | | | | | | | | | | , , | | ĺ | | | | | | | | | | |
| Technicians in Chemistry, Physics, | 5 | | | | | | | | | | | | 5 | | | | | | | | | | | | |
| Biology & Other Physical & Life Sciences | (0.3) | | | | | | | | | | | | (1.8) | | 1 | | | | | 1 | ĺ | | | | |
| | | | | | | | | | | | | | | | | 1 | | | | | 1 | | 1 | | |
| Research Assistants in Physical & | 7 | | | | | | | | | | | | 7 | | | | | | | 1 | | | | | |
| Life Sciences | (0.4) | | | | | | | | | | | | (2.5) | | | | | | | | | | | | |
| | | | | | | | | | | | | | | | | | | | | ļ | İ | | | | |
| l., ., | | | | | | | | | | | | | | l | | 1 | | | | 1 | | | | | |
| Medical & Health | 179 | | | | | | | | | | | | 13 | | l | 1 | | | 17 | 1 | l | | | 30 | 119 |
| Personnels | (9.9) | | | | | | | | | | | | (4.6) | | İ | ĺ | | | (94.4) | | | | [i | (100.0) | (100.0) |
| Durket | 20 | | | | | | | | | | | | | | | | | | | | ļ | | | 30 | |
| Dentists | 30 (1.7) | | | | | | | | | | | | | | | |] | | | |] | | | (100 0) | |
| | (1.7) | | | | | | | | | | | | | | | | | | | | | | | (100 0) | 1 |
| Medical Doctors, Pathologists & | 119 | | | | | | | | | | | | | 1 | | | | | | 1 | | | | | 119 |
| Forensic Pathologists | (6.6) | | | | | | | | | | | | | | 1 | 1 | | | | | | | | | (100 0) |
| T OTOLOGO T GLICO OG JULIO | (6.5) | | | | | | | | | | | | | | | | | | | | | | | | (, |
| Registered Nurses, Enrolled Nurses, | 1 | | | | | | | | | | | | 1 | l | | 1 | ŀ | | |] | | | | | 1 |
| Student Nurses | (0.1) | | | | | | | | | | | | (0.4) | | 1 | | | | | |] | | | | 1 |
| | | | | | | | | | | | | | | | | | | | | | | | | | 1 |
| Medical Laboratory Technicians | 4 | | | | | | | | | | | | 4 | | l | | | | | | | | | | |
| | (0.2) | | | | | | | | | | | | (1.4) | | | | | | |] | | | | | |
| | | | | | | | | | | | | | | | l | l | 1 | | | | 1 | | | | |
| Speech Therapists | 17 | | | | | | | | | | | | | | | | 1 | | 17 | | 1 | | | | |
| | (0.9) | | | | | | | | | | | | | 1 | | 1 |] | 1 | (94.4) | | 1 | |] . | | |
| | | | | | | | | | | | | | | | | | | | | | 1 | | | | |
| Other Para-medical and Para-dental | 4 | | | | | | | | | | | | 4 | | 1 | | | | | | | | | | |
| Workers | (0.2) | | | | | | | | | | | | (1.4) | 1 | | 1 | | | | | 1 | | | | 1 |
| | | | | | | | | | | | | | | 1 | l | | | | | | | | | | |
| Other Medical & Health Workers | 4 | | | | | | | | | | | | 4 | 1 | | 1 | | | | | | | | | |
| | (0.2) | | | | | | | | | | | | (1.4) | | | | 1 | | | | | | | | |
| | 1 | I | L | L | | | | | 1 | | | | | l | l . | 1 | i : | | 1 | I | ı | | 1 1 | | 1 |

| Occupation | Total | B.A. (A.S.) | B.Sc. (Sur.) | B.A. | B.Sc. (C.Sc.) | C.E. | Comp. E. | E.E. | E.E.S.E. | IE. | M.E. | LL.B. | B.Sc. | B.B.A. (A & F) | B.B.A. | B.Soc. Sc. | B,S.W | B.Econ. | B.Sc. (S.H.) | B.Ed. (Primary) | B.Ed. (Lang.Ed.) | B.Fin. | B.Sc. (Actur.Sc.) | | M.B ,B.S |
|---|----------------------|----------------|-----------------|------------|------------------|--------------|-------------|---------------------|---------------------|---------------------|---------------------|-------|--------------------|-------------------|--------|---------------|-------|---------|-----------------|--------------------|---------------------|--------|----------------------|-----|----------|
| Engineers | (%) 265 (14.7) | (%) | (%) | (%) | (%) | 76 (92.7) | 8 (20.5) | (%) 47 (63.5) | (%) 9 (100.0) | (%) 38 (60.3) | (%) 69 (92.0) | (%) | (%) 18 (6.3) | (%) | (%) | (%) | (%) | (%) | (%) | (%) | | | | (%) | (%) |
| Civil/Structural Engineers | 77 (4.3) | | | | | 72 (87.8) | (20.3) | (03.3) | (100.0) | (00.3) | (72.11) | | 5 (1.8) | | | | | | | | | | | | |
| Building Services Engineers | 26 (1.4) | | | | | , , | | 3 (4.1) | | | 22 (29.3) | | 1 (0.4) | | | | | | | | | | | | |
| Electrical Engineers | 16 (0.9) | | | | | | | 9 (12.2) | 5 (55.6) | l (1.6) | | | 1 (0.4) | | | | | | | | | | | | |
| Electronic Engineers | 17 (0.9) | | | | | | 1 (2.6) | 10 (13.5) | 2 (22.2) | 1 (1.6) | | | 3 (1.1) | | | | | | | | | | | | |
| Mechanical Engineers | 35 (1.9) | | | | | | | | | 2 (3.2) | 33 (44.0) | | | | | | | | | | | | | | |
| Industrial/Manufacturing Engineers | 35 (1.9) | | | | | | | | 1 (11-1) | 23 (36.5) | 8 (10.7) | | 3 (1.1) | | | | | | | | | | | | |
| Computer Engineers | 8 (0.4) | | | | | | 4 (10 3) | 2 (2.7) | | 1 (1.6) | | | 1 (0.4) | | | | | | | | | | | | |
| Telecommunication Engineers | 24 (1 3) | | | | | 2 (2.4) | 3 (7.7) | 19 (25.7) | : | | | | | | | | | | | | | | | | |
| Other Engineers n.e.c. | 27 (1.5) | | | | | 2 (2 4) | | 4 (5.4) | 1 (11.1) | 10 (15.9) | 6 (8 0) | | 4 (1.4) | | | | | | | | | | | | |
| Architects & Surveyors | 95 (5.3) | 49 (98.0) | 41 (91.1) | 3 (0.8) | | 2 (2.4) | | | | | | | | | | | | | | | | | | | |
| Architects, Landscape Architects | 49 (2.7) | 49 (98.0) | | | | | | | | | | | | | | | | | | | | | | | |
| Quantity Surveyors | 18 (1.0) | | 18 (40.0) | | | | | | | | | | | | | | | | | | | | | | |
| Building/Land Surveyors | (0.2) | | 4 (8.9) | | | | | | | | | | | | | | | | | | | | | | |
| Appraisers, Rating and Valuating Surveyors | 13 (0.7) | | 13 (28.9) | | | | | | | | | | | | | | | | | | | | | | |
| Traffic Planners, Transport Officers | 5 (0,3) | | | 3 (0.8) | | 2 (2.4) | | | | | | | | | | | | | | | | | | | |
| Estate/Maintenance Surveyors | 5 (0.3) | | 5 (11.1) | | | | | | | | | | | | | | | | | | | | | | |

| Occupation | Total | B.A. (A.S.) | B.Sc. (Sur.) | B.A | B.Sc. (C.Sc.) | C.E. | Comp. E. | E.E. | E.E.S.E. | I.E. | M.E. | LL.B. | D Co | B.B.A. (A & F) | B.B.A | B.Soc. Sc. | B.S.W. | B.Econ. | B.Sc. (S.H.) | B.Ed. | B Ed (Lang.Ed.) | D File | ,B Sc. | BDS. | M.B.,B.S. |
|--|---------------|----------------|-----------------|--------------|------------------|------------|-------------|------------|----------|------------|------------|-------|--------------|-------------------|-------|---------------|---------------|------------|-----------------|-------------------|--------------------|--------|--------------|------|-----------|
| - Contraction | (%) | (%) | (%) | (%) | (%) | (%) | (%) | (%) | (%) | (%) | (%) | (%) | B.Sc. (%) | (%) | (%) | (%) | 6.3.W. (%) | (%) | (%) | (*ilinary) (%) | (Lang.cd.) | D.FIR. | (Actur.Sc.) | (%) | (%) |
| Other Architects/Surveyors | 1 (0.1) | | l (2.2) | | | | | | | | | | | | | | | | | | | | | | |
| Aircraft & Ship Officers | 6 (0.3) | | | 2 (0.5) | | | | | | 1 (1.6) | 1 (1.3) | | 2 (0.7) | | | | | | | | | | | | |
| Marine Engineers | 1 (0.1) | | | | | | | | | | 1 (1.3) | | | | | | | | | | | | | | |
| Flight Navigators, Aircraft Pilots, Flight Engineers | 1 (0.1) | | | | | | | | | | | | 1 (0.4) | | | | | | | | | | | | |
| Other Aircraft & Ship Officers | 4 (0.2) | | | 2 (0.5) | | | | | | 1 (1 6) | | | 1 (0.4) | | | | | | | | | | | | |
| Engineering Technicians | 8 (0.4) | | | | 1 (1.7) | I (1.2) | | | | 2 (3.2) | 1 (1.3) | | 3 (1.1) | | | | | | | | | | | | |
| Technician : Civil/Structural, Building Services Engineering | 2 (0.1) | | | | | 1 (1.2) | | | | | 1 (1.3) | | | | | | | | | | | | | | |
| Technician : Industrial/Manufacturing Engineering | (0.1) | | | | | | | | | 1 (1 6) | | | | | | | | | | | | | | | |
| Other Technicians n.e.c. | 5 (0.3) | | | | i (i.7) | | | | | l (1.6) | | | 3 (1.1) | | | | | | | | | | | | |
| Teachers | 183 (10.2) | | | 93 (25.1) | | | | 2 (2.7) | | 1 (1.6) | | | 21 (7.4) | 1 (1.1) | | 8 (8.2) | 2 (3.3) | 5 (4.7) | | 26 (92.9) | 24 (92.3) | | | | |
| Teaching Staff in universities and polytechnics | 8 (0.4) | | | 5 (1.3) | | | | | | | | | 1 (0.4) | | | l (1.0) | | | | | (3 8) | | | | |
| Secondary School Teachers | 120 (6.7) | | | 68 (18 3) | | | | 2 (2.7) | | 1 (1.6) | | | 16 (5.6) | 1 (1.1) | | 2 (2.1) | 1 (1.6) | 5 (4.7) | | 3 (10.7) | 21 (80.8) | | | | |
| Primary School Teachers | 39 (2.2) | | | 13 (3.5) | | | | | | | | | 1 (0.4) | | | 1 (1.0) | | | | 22 (78.6) | 2 (7.7) | | | | |
| Special Education Teachers | 4 (0.2) | | | 1 (0.3) | | | | | | | | | | | | 2 (2.1) | | | | (3.6) | | | | • | |
| Education Officers, School Principals and Inspectors | 7 (0.4) | | | 4 (1.1) | | | | | | | | | 1 (0.4) | | | 1 (1.0) | 1 (1.6) | | | | | | | | |
| Other Education Personnels, n.e.c. e.g. education method advisors, training officers | 5 (0.3) | | | 2 (0.5) | | | | | | | | | 2 (0.7) | | | 1 (1.0) | | | | | | | | | |
| Economists, Statisticians & Mathematicians | 40 (2.2) | | | 5 (1.3) | | | *** | | | | | | 5 (1.8) | | | 7 (7.2) | 2 (3.3) | 6 (5.7) | | | (3.8) | | 14 (82.4) | | |

| Occupation | Total | B.A. (A.S.) (%) | B.Sc. (Sur.) (%) | B.A. (%) | B.Sc. (C.Sc.) (%) | C.E. (%) | Comp. E. (%) | E.E. (%) | E.E S.E. (%) | I.E. (%) | M.E (%) | LL.B. (%) | B.Sc. (%) | B.B.A. (A & F) (%) | B.B.A. (%) | B.Soc. Sc. (%) | B.S.W. | B.Econ. | B.Sc. (S.H.) (%) | B Ed. (Primary) (%) | B.Ed (Lang Ed) | B.Fin. | B.Sc (Actur.Sc) | B.D.S. (%) | M.B ,B.S. (%) |
|--|--------------|-----------------------|------------------------|-------------|-------------------------|-------------|--------------------|---|-----------------|-------------|------------|--------------|--------------|--------------------------|---------------|----------------------|------------|--------------|------------------------|---------------------------|--------------------|------------|--------------------|---------------|------------------|
| Statisticians | 2 (0.1) | | • | , , | • | ``` | | | | | | | | | | 2 (2 1) | | | | | | | | | (14) |
| Actuaries | 18 (1.0) | | | | | | | | | | | | 3 (1.1) | | | l (1.0) | | | | | | | 14 (82.4) | | |
| Operational Research Analysts | i (0.1) | | | | | | | | | | | | | | | | | | | | l (3.8) | | | | |
| Other Economics/Statistics/ Mathematics Related Researchers n.e.c. e g financial researchers, market researchers, etc. | 16 (0 9) | | | 3 (0.8) | | | | | | - | | | 2 (0.7) | | | 4 (4.1) | 1 (1.6) | 6 (5.7) | | | | | | | |
| Other Research Related Statistical and Mathematical Technicians | 3 (0.2) | | | 2 (0.5) | | | | | | | | | | | | | 1 (1.6) | | | | | | | | |
| System Analysts & Computer Programmers | 124 (6.9) | | | 3 (0.8) | 53 (91.4) | | 30 (76.9) | 14 (18.9) | | 3 (4.8) | 2 (2.7) | | 11 (3.9) | | 1 (5.3) | 5 (5.2) | | | | | | 1 (3.6) | 1 (5.9) | | |
| Computer Programmers | 89 (4.9) | | | 1 (0.3) | 39 (67.2) | | 19 (48.7) | 10 (13.5) | | 2 (3.2) | 1 (1 3) | | 10 (3.5) | | | 5 (5 2) | | | | | | 1 (3 6) | 1 (5 9) | | |
| Information Technologists | 19 (1.1) | | | l (0.3) | 9 (15.5) | | 3 (7.7) | 4 (5.4) | | | 1 (1.3) | | 1 (0.4) | | | | | | | | | | | | |
| Software Engineers | 6 (0.3) | | | | 1 (1.7) | | 5 (12 8) | | | | | | | | | | | | | | | | | | |
| Other Computing Personnels n e.c. | 10 (0.6) | | | 1 (0.3) | 4 (6.9) | | 3 (7 7) | | | 1 (1 6) | | | | | 1 (5 3) | | | | | | | | | | |
| Accountants & Auditors | 92 (5.1) | | | 3 (0.8) | | | | | | | | | 4 (1.4) | 70 (75.3) | | 2 (2.1) | | 11 (10.4) | | | | 2 (7.1) | | | |
| Government Accountants/Auditors/ Accounting Officers | (0.1) | | | | | | | | | | | | | | | 1 (1.0) | | | | | | | | | |
| Non-government Accountants/Auditors/ Accounting Officers (including Trainees) | 84 (4.7) | | | 3 (0.8) | | | | | | | | | 4 (1 4) | 67 (72.0) | | 1 (10) | | 9 (8.5) | | | | | | | |
| Tax Professionals | 6 (0.3) | | | | | | | | | | | | | 3 (3 2) | | | | 1 (0.9) | | | | 2 (7.1) | | | |
| Other Accountants/Auditors n.e.c. | 1 (0.1) | | | | | | | *************************************** | | | | | | | | | | 1 (0.9) | | | | | | | |
| Religious Workers | 5 (0.3) | | | 1 (0.3) | | | I (2.6) | | | 1 (1.6) | | | 1 (0.4) | | | | | I (0.9) | | | | | | | |

| | 1 | I n. | I B.S. | | | r | | г | | r | | | | | | | Γ | | | | | | | | |
|--|---|----------------|---------------|-------------|----------------|-------|--------|----------|----------|-------|------|--------|---------|--------------|---------------|------------|---------------|---------|---------|-----------|------------|--------|--------------|-----|----------------|
| Occupation | Total | B.A. (A.S.) | B.Sc. | ъ. | B.Sc. | C.F | Comp. | | EE CE | I.P. | r | 11.0 | D.D. | B.B.A. | D.D.A | B Soc | Dew . | D.F. | B.Sc. | B.Ed. | B Ed. | n El- | B.Sc | 200 | MD DC |
| Occupation | Total (%) | (A.S.) (%) | (Sur.) (%) | B.A. (%) | (C.Sc.) (%) | C.E. | E. (%) | E.E. | E E.S.E. | IE | M.E. | LL.B. | B.Sc. | | B.B.A. (%) | Sc. (%) | B.S.W. (%) | B.Econ. | | (Primary) | (Lang Ed.) | B Fin. | (Actur.Sc.) | | МВ,В.S. (%) |
| | (70) | (70) | (70) | (%) | (70) | (%) | (%) | (%) | (%) | (%) | (%) | (%) | (%) | (%) | (%) | (%) | (70) | (70) | (%) | (%) | | | | (%) | (%) |
| Minister in religion and related | 5 | l | | 1 | | | ı | | | 1 | | | , | | | Ì | | 1 | | 1 | | | | | |
| member of religious order | (0.3) | 1 | | | ł | | 1 : | | | | | | 1 (0.4) | | | | | (0.9) | | | | | | | |
| intended of feligious order | (0.5) | l | | (0.3) | | | (2.6) | | | (1.6) | | | (0.4) | | | 1 | | (0.9) | | | | | 1 1 | | |
| Authors, Journalists & | 51 | | | 34 | | 1 | | | | | | | 6 | | | 6 | 1 | | | 1 | 1 | | | | |
| Related Writers | 1 | 1 | | | | • | | | | | | | | · | | l | 1 | . 1 | | 1 | | 1 | () | į | |
| Actuacu miners | (2.8) | 1 | 1 | (9.2) | | (1.2) | | | | ł | | | (2.1) | | | (6.2) | (1.6) | | | (3.6) | (3.8) | (3.6) | | | |
| nation makes the | | 1 | | | | | | | | | | | | ļ | 1 | | | | | | | | | | |
| Radio & TV Producers/Script-writers | 7 | l | | 6 | | | | | | ĺ | | | | | 1 | | | | | 1 | | | | | |
| | (0.4) | l | | (1.6) | | | | | | | | | | | | | | | | (3.6) | | | | | |
| | 1 . | • | | _ | | | | | | | | | | Ì | 1 | | | | | | | | 1 | | |
| Advertising Copywriters | 3 | | | 2 | | | | | | | | | | l | | 1 | | | | l | | | | | |
| | (0.2) | | | (0.5) | | | | | | | | | | | | (1.0) | 1 | | | | | | | | |
| | | 1 | | | | | | | | | | | | | | | 1 | | | 1 | | | | | |
| Editors, Journalists, Reporters | 31 | | | 19 | | 1 | | | | | | | 5 | | 1 | 4 | 1 | | | 1 | | 1 | | | |
| | (1.7) | | | (5.1) | | (1.2) | | | | | | | (1.8) | | 1 | (4.1) | (1.6) | | | 1 | | (3.6) | | | |
| | | | | | | | | | | | | | | İ | | l | | | | ł | | | | | |
| Public Relation Officers | 7 | | | 5 | | | | | | | | | I | | | 1 | | | | | | | | | |
| | (0.4) | | | (1.3) | | | | | | | | | (0.4) | | 1 | (1.0) | | | | | | | | | |
| | 1 | | | | | | | | 1 | | | | | | | | 1 | 1 | | | | | | | |
| Other Journalists and Writers | 3 | | | 2 | | | | | | | | | | | | | | | | | 1 | | | | |
| e.g. author, critic | (0.2) | | | (0.5) | | | | | | | | | | | | j | 1 | | | | (3.8) | İ | | | |
| | | | | | | | | | | | | | | | | | | | | | l | | | | |
| Artists | 1 | | | | | | | | | | | | 1 | | | | | | | | | | | | |
| | (0.1) | | | | | | | | | | | | (0.4) | 1 | 1 |] | 1 | | | | |] | | | |
| | | | | | | | | | | | | | | | 1 | | | | | | ĺ | 1 | | | |
| Commercial Artists and Designers | 1 | | | | | | | | | | | | 1 | l | | | l | | | | | l | | | |
| | (0.1) | | | | | | | | | | | | (0,4) | İ | | 1 | 1 | | | 1 | 1 | | | | |
| | l | | | | | | | | | | | | | <u> </u> | | | | | | <u> </u> | | | | | |
| Legal Personnels | 16 | | | 8 | | | | | | | | 2 | 4 | | | 2 | | | | | Ì | ĺ | | | |
| | (0.9) | | | (2.2) | | | | | | | | (33.3) | (1.4) | | | (2.1) | | | | | 1 | [| - | | |
| | 1 | | | | | | | | | | | | | | | | 1 | | | 1 | | l | 1 | | |
| Other Legal Personnels | 16 | | | 8 | | | | | | | | 2 | 4 | l | | 2 | 1 | | | 1 | | 1 | 1 | | |
| | (0.9) | | | (2.2) | | | | | | | | (33.3) | (1.4) | | 1 | (2.1) | | | | 1 | | | | | ĺ |
| | 1 | | | | | | | | | | | | | | | | l | | | | | | | | |
| Other Professionals & | 70 | | | 20 | | | | | | 1 | | | 4 | | | I | 36 | 6 | 1 | | | 1 | | | |
| Technical Personnels | (3.9) | | | (5.4) | | | | | | (1.6) |] | | (1.4) | l | 1 | (1.0) | (59.0) | (5.7) | (5.6) | | l | (3.6) | 1 | | 1 |
| | 1 | | | | | | | | | | | | | | | | 1 | | | 1 | | | | | |
| Social Workers | 33 | | | | | | | | | | | | | 1 | | l | 33 | | | | | | | | |
| | (1.8) | | | | | | | | | | | | | l | | | (54.1) | | | | | l | 1 | ļ | |
| | 1 ' ' | | | | | | | | | | | | | | 1 | | | | İ | | | | 1 |] | |
| Librarians, Curators, Archivists | 7 | | | 3 | | | | | | | | | 1 | | | | | 2 | 1 | | l | | | | |
| • • • • | (0.4) | | | (0.8) | | | | | | | | | (0.4) | | İ | | | (1.9) | (5.6) | | | | l | | |
| | \ | | | () | | | | | | | | | () | | | | | () | (, | l | | | | | |
| Interpreters/Translators | 14 | | | 14 | | | | | | | | | | 1 | | | | | | | | | | | |
| , | (0.8) | | | (3.8) | | | | | | | | | | | | | 1 | | | | | l | | | |
| | ` " | | | ` "/ | | | | | | | | | | 1 | 1 | | | | | 1 | 1 | 1 | | | l |
| Company Secretaries | 11 | | | 2 | | | | | | | | | 2 | | 1 | 1 | 1 1 | 4 | | 1 | | 1 | 1 | | |
| management of the second second second | (0.6) | | | (0.5) | | | | | | | | | (0.7) | 1 | | (1.0) | (1.6) | (3.8) | | | 1 | (36) | | | 1 |
| | (3.0) | | | (5.5) | | | | | | | | | (0.7) | 1 | l | (, | ``` | (5.0) | | | | "" | | | |
| Building & Safety Inspectors | , | | | | | | | | | , | | | | | | 1 | 1 | | | | | | | | |
| Denising to omer) inspectors | (0.1) | | | | | | | | | (1.6) | | | | | 1 | | | | | 1 | 1 | | 1 | | |
| | (0.1) | | | | | | | | | (1.0) | | | | | } | | 1 | | | 1 | 1 | | | | |
| <u> </u> | 1 | H | لـــــا | | | L | I | <u>:</u> | L | L | | | | L | L | L | L | | <u></u> | L | <u></u> | Ĺ | L | L | |

| | | B.A. | B.Sc. | | B.Sc. | | Comp. | | | | | | | B B.A. | | B.Soc. | | | B.Sc | B.Ed | B Ed. | | B.Sc | | |
|--|--------------------|------------|---------|-------------|--------|----------|----------|------------|----------|--------------|-------|-------------|---------------|------------|-------------|------------|--------|------------|-------|------|-----------|----------|-------------|-----|-----------|
| Occupation | Total | (A.S.) | (Sur.) | B.A. | (C Sc) | C.E. | E. | E.E. | E E.S E. | I E | M.E. | LL.B. | B.Sc. | (A & F) | B.B.A. | Sc. | B.S.W. | B.Econ. | (S.H) | | (Lang Ed) | B.Fin. | (Actur.Sc.) | | M.B.,B.S. |
| | (%) | (%) | (%) | (%) | (%) | (%) | (%) | (%) | (%) | (%) | (%) | (%) | (%) | (%) | (%) | (%) | (%) | (%) | (%) | (%) | | | | (%) | (%) |
| Other Professional & Technical | 4 | | | 1 | | | | | | | | | 1 | | | | 2 | | | | | | | | |
| Workers n.e.c. e g. sociologist | (0.2) | | | (0.3) | | | | | | | | | (0.4) | | | | (3.3) | | | | | | | | |
| Managers | 15 | | | 6 | | | | | | 1 | | | 6 | 1 | | | 1 | | | | | | | | |
| | (0.8) | | | (1.6) | | | | | | (1.6) | | | (2.1) | (1.1) | | | (1.6) | | | | | | | | |
| Country on the binaries | - | | | 4 | | | | | | | | | | | | | | | | | | | | | |
| General Managers and Administration Managers | 7 (0.4) | | | (1.1) | | | | | | | | | 3 (1.1) | | | | | | | | | | | | |
| | Ì | | | ` ′ | | | | | | | | | (/ | | | | | | | | | | | | |
| Research & Development Managers | 1 (0.1) | | | 1 (0.1) | | | | | | | | | | | | | | | | | | | | | 1 |
| | (0.1) | | | (0 3) | | | | | | | | | | | | | | | | | | | | | [|
| Transport Operations Managers & | ı | | | | | | | | | | | | | | | | i | | | | | | | | [|
| Operation Managers | (0.1) | | | | | | | | | | | | | | | | (16) | | | | | | | | ĺ |
| Production Managers | 1 | | | | | | | | | | | | 1 | | | | | | | | | | | | 1 |
| | (0.1) | | | | | | | | | | | | (0.4) | | | | | | | | | | | | 1 |
| Wholesale & Retail Trade Managers | 3 | | | | | | | | | 1 | | | 1 | 1 | | | | | | | | | | | 1 |
| Wholesate & Relati Hade Managers | (0.2) | | | | | | | | | (1.6) | | | (0.4) | (1.1) | | | | | | | | | | | 1 |
| | _ | | | | | | | | | | | | | | | | | | | | | | | | 1 |
| Other Managerial Personnel n.e.c. | 2 (0.1) | | | (0.3) | | | | | | | | | (0.4) | | | | | | | | | | | | |
| | | | | | | | | | | | | | | | | | | | | | | | | | |
| Business Professionals | 427 | I (2.0) | 2 | 125 | 3 | | | 7 (9.5) | | 13 (20.6) | 2 | 3 (50.0) | 115 (40.4) | 13 | 13 | 42 | 12 | 59 | | | | 17 | | | |
| | (23.7) | (2.0) | (4.4) | (33.7) | (5.2) | | | (5.3) | | (20.0) | (2.7) | (30.0) | (40.4) | (14.0) | (68.4) | (43.3) | (19.7) | (55.7) | | | | (60.7) | l | | |
| Marketing/Sales Executives/Sales | 132 | | 1 | 38 | 1 | • | | 2 | | 5 | 2 | | 51 | 2 | 2 | 10 | 5 | 12 | | | | 1 | - 1 | | |
| Supervisors | (7 3) | | (2.2) | (10.2) | (1.7) | | | (2.7) | | (7.9) | (27) | | (17.9) | (2 2) | (10.5) | (10.3) | (8.2) | (11.3) | | | | (3.6) | 1 | | |
| Shipping/Airline/Transport Executives | 7 | | | 4 | | | | | | 1 | | | | | | 2 | | | | | | | 1 | | |
| | (0.4) | | | (1.1) | | | | | | (1.6) | | | | | | (2.1) | | | | | | | 1 | | |
| Commercial & Technical Salesmen | 3 | | | | | | | 1 | | | | | | | | | | 2 | | | | | 1 | | 1 |
| Commercial & Technical Salesmen | (0.2) | | | | | | | (1.4) | | | | | | | | | | (1.9) | | | | | 1 | 1 | 1 |
| | | | | | | | | | | | | . | | | | | | | | | | | l |] | l |
| Trading Executives/Merchandisers/ Buyers and Purchasing Agents | 38 (2.1) | | | 15 (4.0) | | | | | | 2 (3 2) | | 1 (16.7) | 13 (4.6) | | (5 3) | 3 (3 1) | (1.6) | 2 (1.9) | | | | | | - | 1 |
| Dayors and I dronaing regene | (7 | | | | | | | | | , | | ` ′ | , , , | | ` | | (, | (, | | | 1 | | ŧ | | 1 |
| Personnel/Administrative/ | 77 | 1 | | 27 | | | | 1 | | | | | 14 | 1 | 3 | 15 | 3 | 9 | - | - 1 | 1 | 3 | | | - 1 |
| Management Executives | (4.3) | (20) | | (7.3) | | | | (1.4) | | | | | (4.9) | (1.1) | (15.8) | (15.5) | (4.9) | (8.5) | 1 | | 1 | (10.7) | l | - | - 1 |
| Management Consultants | 3 | | | | 1 | | | | | | | | | | 1 | | | 1 | 1 | | | | 1 | 1 | 1 |
| | (0.2) | | | | (1.7) | | | | | | | | | | (5.3) | | | (0.9) | | | | | l | 1 | 1 |
| Bank Executives | 37 | | | 6 | | | | 1 | | | | | 4 | 4 | | 4 | , | 10 | Į | | | 7 | | - | |
| Dank Drought vo | (2.1) | | | (1.6) | | | | (1.4) | | | | | (14) | (4.3) | | (41) | (16) | (9.4) | | | | (25.0) | - | | |
| | | | | | | | | | | | | | | _ | | _ | | | | | | | 1 | | |
| Finance Executives | 22 (1.2) | | | (0.3) | | | | (1.4) | | | | | | 4 (4.3) | 2 (10.5) | 2 (2.1) | | 8 (7.5) | | | | 4 (14.3) | | | 1 |
| | \-· - / | | <u></u> | | L | <u> </u> | <u> </u> | , , , | | | | | | ` / | | ,, | | () | | | | () | | l | |

| | | B.A. | B.Sc. | | B.Sc. | Ι | Comp. | | | | | | | B.B.A. | | B.Soc. | [| | B.Sc. | B.Ed. | B.Ed | | B Sc. | | |
|--|--------------|---------------|---------------|-------------|----------------|-------------|-----------|-------------|-----------------|------------|-------------|--------------|--------------|----------------|---------------|--------------|---|----------------|-------------|------------------|------------|------------|-------------|---------------|---------------|
| Occupation | Total (%) | (A.S.) (%) | (Sur.) (%) | B A. (%) | (C.Sc.) (%) | C.E. (%) | E. (%) | E.E. (%) | E.E S.E. (%) | IE. (%) | M.E. (%) | LL.B. (%) | B.Sc. (%) | (A & F) (%) | B.B.A. (%) | Sc (%) | B.S.W. (%) | B.Econ. (%) | (SH) (%) | (Primary) (%) | (Lang Ed.) | B.Fin. | (Actur.Sc.) | B D S. (%) | MB,BS. (%) |
| Customer Service Officers | 58 (3.2) | | | 20 (5.4) | | | | 1 (1.4) | | 2 (3.2) | (-3 | (-7 | 20 (7.0) | () | 2 (10.5) | 2 (2.1) | 1 (1.6) | 9 (8.5) | (7.7) | (/// | | 1 (3.6) | | (/3/ | (.9 |
| Organization and Methods Officers | 2 (0.1) | | | | | | | | | | | | | | | 1 (1.0) | | | | | | 1 (3.6) | | | |
| Estate Development/Management Officers | 11 (0.6) | | 1 (2.2) | 5 (1.3) | | | | | | | | 1 (16.7) | 3 (1.1) | | | | | 1 (0.9) | | | | | | | |
| Other Executives e.g. consumer council officers, project executives, customer support officers | 37 (2.1) | | | 9 (2.4) | 1 (1.7) | | | | | 3 (4 8) | | 1 (16.7) | 10 (3.5) | 2 (2 2) | 2 (10.5) | 3 (3.1) | 1 (1.6) | 5 (4.7) | | | | | | | |
| Insurance, Real Estate & Business Services Salexmen | 35 (1.9) | | 2 · (4.4) | 8 (2.2) | | | | 3 (4.1) | | | | | 14 (4.9) | | 1 (5.3) | 3 (3.1) | | 3 (2.8) | | | | | 1 (5.9) | | |
| Insurance Salesmen and Underwriters | 7 (0.4) | | | 2 (0.5) | | | | | | | | | 4 (1.4) | | 1 (5.3) | | | | | | | | | | |
| Insurance Executives | 7 (0.4) | | | 4 (1.1) | | | | | | | | | 2 (0.7) | | | | | 1 (0.9) | | | | | | | |
| Securities Salesmen, Brokers | 3 (0.2) | | | 1 (0,3) | | | | 1 (1.4) | | | | | | | | | | 1 (0 9) | | | | | | | |
| Real Estate Salesmen | 9 (0.5) | | | 1 (0.3) | | | | 2 (2.7) | | | | | 3 (1.1) | | | 3 (3.1) | | | | | | | | | |
| Other Financial, Real Estate & Business Service Workers. e.g. auctioneers | 9 (0.5) | | 2 (4.4) | | | | | | | | | | 5 (1.8) | | | | | 1 (0.9) | | | | | (5 9) | | |
| Government Officials | 62 (3.4) | | | 22 (5.9) | 1 (1.7) | 1 (1.2) | | 1 (1.4) | | I (1.6) | | 1 (16.7) | 2 (0.7) | 5 (5.4) | 4 (21.1) | 11 (11.3) | 1 (1.6) | 10 (9.4) | | | | 2 (7.1) | | | |
| Administrative Officers | 5 (0.3) | | | | | | | | | | | 1 (16.7) | | 2 (2.2) | | 1 (1.0) | | i (0 9) | | | | | | | |
| Assistant Labour Officers | 5 (0.3) | | | 3 (0.8) | | | | | | | | | | | 1 (5.3) | 1 (1.0) | | | | | | | | | |
| Assistant Librarians | 1 (0.1) | | | i (0.3) | | | | | | | | | | | | | | | | | | | | | |
| Assistant Trade Officers | 5 (0.3) | | | 1 (0.3) | | | | | | | | | | | | 1 (1 0) | - September - Control of Control | 3 (2.8) | | | | | | | |
| Executive Officers | 32 (1.8) | | | 10 (2.7) | 1 (1.7) | | | 1 (1.4) | | | | | 1 (0.4) | 3 (3.2) | 3 (15 8) | 7 (7.2) | | 5 (4.7) | | | | 1 (3.6) | | | |
| Hospital Administrators | 1 (0.1) | | | 1 (0.3) | | | | | | | | | | | | | | | | | | | | | |

| Occupation | Total | B.A. (A.S.) | B.Sc. (Sur.) | B.A. | B.Sc. (C.Sc.) | CE. | Comp. E. | E.E. | E.E.S.E. | 1 E. | ME. | LL.B | B.Sc. | B.B.A. (A & F) | B.B A. | B.Soc. | B.S.W. | B Econ. | B.Sc. (S H) | B Ed. (Primary) | B.Ed (Lang.Ed.) | D Ein | B Sc (Actur.Sc.) | B.D.S | M.B ,B S. |
|--|-------------|----------------|-----------------|-------------|------------------|------------|-------------|------|----------|------------|-----|------|-------------|-------------------|--------|------------|------------|------------|----------------|--------------------|--------------------|-------------|---------------------|-------|-----------|
| Occupation | (%) | (%) | (%) | (%) | (%) | (%) | (%) | (%) | (%) | (%) | (%) | (%) | (%) | (%) | (%) | (%) | (%) | (%) | (%) | (%) | (Cang.Eu.) | Din. | (Actur.sc.) | (%) | (%) |
| Housing Officers | 1 (0.1) | | | | | | | | | | | | | | | | 1 (1.6) | | | | | | | | |
| Information Officers | 3 (0.2) | | | 1 (0.3) | | | | | | | | | | | | 1 (1.0) | | l (0 9) | | | | | | | |
| Manager, Cultural Services | 2 (0.1) | | | l (0.3) | | 1 (1.2) | | | | | | | | | | | | | | | | | | | |
| Others | 7 (0.4) | | | 4 (1.1) | | | | | | 1 (1.6) | | | 1 (0.4) | | | | | | | | | 1 (3.6) | | | |
| Clerical & Related Workers | 48 (2.7) | | | 23 (6.2) | | | | | | | | | 10 (3.5) | 1 (1.1) | | 4 (4.1) | 4 (6.6) | 2 (1.9) | | 1 (3.6) | | 3 (10.7) | | | |
| Stenographic Secretaries & Personal Secretaries, Typists | 18 (1.0) | | | 10 (2.7) | | | | | | | | | 3 (1.1) | | | 2 (2.1) | | 2 (1.9) | | | | 1 (3.6) | | | |
| Electronic Computer Operators & Other Calculating Machine Operators | 3 (0.2) | | | | | | | | | | | | 1 (0.4) | | | t (10) | 1 (1.6) | | | | | | | | |
| Tax Inspectors (government), Ledger Clerks, Cashiers, Bank Tellers | 8 (0.4) | | | 4 (1.1) | | | | | | | | | 1 (0.4) | 1 (1.1) | | | | | | | | 2 (7.1) | | | |
| Air Transport Supervisors, Flight Operation Officers | 2 (0.1) | | | | | | | | | | | | 2 (0.7) | | | : | | | | | | | | | |
| Postmasters, Postal Service Supervisors, Postmen | 2 (0.1) | | | | | | | | | | | | 1 (0 4) | | | 1 (1.0) | | , | | | | | | | |
| Proof-readers, Office Machine Operations, Stock Clerks | 15 (0 8) | | | 9 (2.4) | | | | | | | | | 2 (0.7) | | | | 3 (4.9) | | | 1 (3 6) | | | | | |
| Sales/Service Workers | 13 (0.7) | | | 3 (0.8) | | 1 (1.2) | | | | | | | 5 (1.8) | | | 2 (2.1) | | 2 (1.9) | | | | | | | |
| Shop Salespersons e.g. wholesale & retail salesmen | 9 (0.5) | | | 1 (0.3) | | 1 (1.2) | | | | | | | 4 (1 4) | | | 1 (1.0) | | 2 (1.9) | | | | | | | |
| Air Hostesses | 4 (0.2) | | | 2 (0.5) | | | | | | | | | 1 (0.4) | | | 1 (1.0) | | | | | | | | | |
| Protective Service Workers | 15 (0.8) | | | 4 (1.1) | | | | | | | | | 7 (2.5) | l (1.1) | | | I (1.6) | | | | | l (3.6) | 1 (5.9) | | |
| Policemen, Detectives | 4 (0.2) | | | 1 (0.3) | | | | | | | | | 2 (0.7) | | | | | | | | | 1 (3.6) | | | |
| Fire Officers, Firemen, Ambulance Officers | 3 (0.2) | | | | | | | | | | | | 1 (0.4) | 1 (1.1) | | | | | | | | | 1 (5 9) | | |

| | | | | | | | | | | | | | | | | | | | | | , | | · | | |
|---|---------|---------------|---------------|----------------|---------|---------|---------|---------|----------|---------|---------|---------|---------|---------|---------|---------|---------|---------|---------|--------------|------------|--------------|-------------|---------|---------|
| | 1 | B.A. | B.Sc. | | B.Sc. | | Comp. | | | | | | | B.B.A. | | B.Soc. | | | B.Sc. | B.Ed. | B.Ed. | | B.Sc. | | i |
| Occupation | Total | (A.S.) | (Sur.) | B.A. | (C.Sc.) | C.E. | E. | E.E. | E.E.S.E. | I.E. | M.E. | LL.B. | B.Sc. | (A & F) | BB.A. | Sc. | B.S.W. | B.Econ. | (S.H.) | 1 | (Lang Ed.) | B Fin. | (Actur.Sc.) | BDS | MB,B.S |
| | (%) | (%) | (%) | (%) | (%) | (%) | (%) | (%) | (%) | (%) | (%) | (%) | (%) | (%) | (%) | (%) | (%) | (%) | (%) | (%) | | | | (%) | (%) |
| | 1 | | | | | | | | | | | | | | | | | | | | | | | | İ |
| | | | | | | | | | | | | | | | | | | | | | | | | | i |
| Prison Guards, Prison Officers Correctional | 1 | | 1 | \ | | | | | | | | | | | | | 1 | | | | | | | | ĺ |
| Services Officers | (0.1) | | | | | | | | | | | | | | | | (1.6) | | | | | | | | ĺ |
| Other Disciplined Protective Service | ١., | | | | | | | | | | | | , | | | | | | | | | | | | ĺ |
| • | 7 | | | 3 | | | | | | | | | 4 | | | | | | | | | | | | 1 |
| Workers e g. ICAC and customs & excise officers | (0.4) | | | (0.8) | | | | | | | | | (1.4) | | | | | | | | | | | | ĺ |
| Other Service Workers | 1 2 | | | | | | | | | | | | 1 | | ļ | | 1 | | | | | | | | ļ |
| Other Service Workers | (0.1) | | | | | | | | | | | | (0.4) | | | | (1.6) | | | | | | | | 1 |
| | (0.1) | | | | | | | | | | | | (0.7) | | | 1 | (1.0) | | | | | | | | ĺ |
| All Other Sorts of Service Workers | 2 | | 1 | | | | | | | | | | 1 | | | | ١, | ļ i | | | | | | | 1 |
| All Outer Boils of Bervice Workers | (0.1) | | | | | | | | | | | | (0.4) | | | | (1.6) | | | | | 1 | | | 1 |
| | (0.1) | | | | | | | | | | | | (0.4) | | | | (1.0) | | | | | 1 | | | |
| Production & Related Workers | 1 1 | 1 | | | | | | | | | | | I | | | | t | | | | <u> </u> | | | | |
| | (0.1) | 1 | | | | | | | | | | | (0.4) | | | l | | | | | | | | | |
| | | | | | | | | | | | | | | | | | | | | | 1 | | | | |
| Production Supervisors and Foremen | 1 | | | | | | | | | | | | 1 | | | 1 | 1 | | | | | | | | |
| in all Industrial Enterprise, All sorts of | (0.1) | | | | | | | | | | | | (0.4) | | | | 1 | | | 1 | | 1 | | | |
| Production & Related Workers, Transport | ` ' | | | | | | | | | | | | , . | | | | 1 | | | 1 | |] | | | 1 |
| Equipment Operators & Labourers | 1 | | | | | | | | | | | | | | | | | | | | | | | | |
| | | | | | | | | | | | | | | | | | | | | | | | | | 1 |
| Occupations not elsewhere | 14 | | | 6 | | | | | | 1 | | | 1 | 1 | | 4 | | 1 | | | | | | | |
| classified | (0.8) | | | (1.6) | | | | | | (1.6) | | | (0.4) | (1.1) | | (4.1) | | (0.9) | |] | | l | | | |
| | | | | | | | | | | | | | | | | | | | | | | | | | |
| Workers Reporting Occupations | 3 | | | 2 | | | | | | | | | 1 | | l | | 1 | | | | | | | | |
| unidentifiable or inadequately described | (0.2) | | | (0.5) | | | | | | | | | (0.4) | | | | | | | | | | | | |
| Co.L. co.L. | 1799 | | 45 | 771 | 58 | 82 | 39 | 74 | 9 | 63 | 75 | 6 | 285 | 93 | 19 | 97 | 61 | 106 | 18 | 28 | 26 | 28 | 17 | 30 | 119 |
| Sub-total | (100.0) | 50 (100.0) | 45 (100.0) | 371 (100.0) | (100.0) | (100.0) | (100.0) | (100.0) | (100.0) | (100.0) | | (100.0) | (100.0) | (100 0) | (100.0) | (100.0) | (100.0) | (100.0) | (100 0) | (100.0) | (100 0) | (100.0) | I . | (100.0) | (100.0) |
| | (100.0) | (100.0) | (100.0) | (100.0) | (100.0) | (100.0) | (100.0) | (100.0) | (100.0) | (100.0) | (100.0) | (100.0) | (100.0) | (100 0) | (100.0) | (100.0) | (100.0) | (100.0) | (100 0) | (100.0) | (1000) | (100.0) | (100 0) | (100.0) | (100.0) |
| Not Applicable - | | | | | | | | | | | | | | | | 1 | | | | | | | | | - |
| Missing Case | 30 | | | 4 | 2 | | 1 | 2 | | 1 | 2 | | 13 | | 1 | | | 2 | | | 1 1 | 2 | 1 | | |
| P/T seeking Full-time job | 37 | | | 14 | _ | | | | | 1 | | | 8 | | | 1 1 | 7 | | | 1 3 | | 2 | | 1 | |
| Unemployed | 53 | | | 17 | | | | 1 | | 3 | 2 | 1 | 17 | 4 | 1 | 4 | 2 | 1 | | | | 1 | | 1 | |
| Further Study | 339 | 6 | | 60 | 3 | 3 | 17 | 10 | 4 | 5 | 11 | 115 | 73 | 1 | | 21 | i | 7 | | | | 2 | | | 1 |
| Emigration / Return to home country | 4 | | 1 | 2 | · | | - | | | · | | - | | | 1 | 1 | | | 1 | 1 | | - | | ١, | |
| Not Seeking Job | 10 | | - | 5 | | 1 | | | | | | | 2 | | 1 | | 1 | | 1 | 1 | İ | | | | |
| | | | | | | | | | | | | | | | 1 | | | | | 1 | | | | | 1 |
| TOTAL | 2272 | 56 | 46 | 473 | 63 | 86 | 57 | 87 | 13 | 73 | 90 | 122 | 398 | 98 | 19 | 123 | 72 | 116 | 18 | 32 | 27 | 35 | 17 | 32 | 119 |
| | | | L | | | | | | | | | | | • | | | * | | • | | 4 | | * | | |

4. MONTHLY INCOME BY EMPLOYMENT SECTOR (1997 BACHELOR'S DEGREE)

| Employment Sector | Me | dian | Maxi | mum | Mini | mum |
|---|---------|---------------|---------|---------|--------|-------------|
| | H | <\$ | H | ζ\$ | H | K \$ |
| | Basic | Gross | Basic | Gross | Basic | Gross |
| OVERALL | 12000 | 14083 | 54000 | 74000 | 4400 | 5000 |
| | (11050) | (13000) | (31230) | (33667) | (3000) | (5500) |
| CIVIL SERVICE | 19860 | 19860 | 33355 | 33355 | 8000 | 9250 |
| | (18595) | (18595) | (31230) | (31230) | (8500) | (8600 |
| EDUCATION | 19535 | 19535 | 27900 | 27900 | 8240 | 8500 |
| | (18000) | (18000) | (29700) | (29700) | (7500) | (7500 |
| Government Secondary Schools | 20865 | 20865 | 22990 | 25180 | 17000 | 17000 |
| Aided Secondary Schools | 20570 | 20685 | 23000 | 23000 | 10930 | 1191 |
| Private Secondary Schools | 18010 | 18010 | 22990 | 22990 | 8500 | 8500 |
| Pre-Vocational Schools/Technical Institutes | 18005 | 18005 | 18010 | 18010 | 18000 | 1800 |
| Post-Secondary Colleges | 15048 | 15048 | 20850 | 20850 | 9245 | 9245 |
| Universities | 14750 | 15500 | 20865 | 20865 | 9245 | 9245 |
| Primary Schools | 18000 | 18000 | 27900 | 27900 | 8240 | 8500 |
| Others | 11000 | 11917 | 11000 | 11917 | 11000 | 1191 |
| COMMUNITY, SOCIAL & PERSONAL SERVICES | 18000 | 18595 | 30000 | 40400 | 7700 | 8342 |
| | (12500) | (13000) | (23888) | (24700) | (6615) | (6615 |
| COMMERCE & INDUSTRY | 11600 | 13000 | 54000 | 74000 | 4400 | 5000 |
| | (10500) | (11917) | (25000) | (33667) | (3000) | (5500 |
| Manufacturing | 11000 | 12196 | 20000 | 32833 | 8000 | 8000 |
| Electricity, Gas & Steam | 16830 | 17188 | 16830 | 18233 | 11000 | 1100 |
| Construction | 13000 | 14083 | 18000 | 19658 | 8000 | 9548 |
| Trading/Marketing/Retailing | 11000 | 12574 | 20865 | 64250 | 5000 | 7000 |
| Restaurants/Hotels | 11600 | 14033 | 14000 | 16333 | 10000 | 1158 |
| Transport, Storage & Communication | 11500 | 13763 | 20865 | 20865 | 4400 | 9000 |
| Financial Institutions | 11685 | 13931 | 23000 | 28221 | 7500 | 8000 |
| Insurance | 11000 | 13000 | 54000 | 74000 | 8000 | 9183 |
| Real Estate | 10800 | 12017 | 20000 | 25000 | 5000 | 8917 |
| Business Services | 11700 | 12675 | 30000 | 40000 | 5000 | 5000 |
| Engineering, Architectural & Technical Services | 13500 | 14625 | 20000 | 28000 | 9000 | 9500 |
| Not Classified | 10500 | 13267 | 18000 | 19500 | 8120 | 9750 |

^{*} This table excludes M.B.,B.S. & B.D.S. graduates.

[#] Figures in brackets are for 1996.

5. MONTHLY INCOME BY OCCUPATION (1997 BACHELOR'S DEGREE)

| | | edian | Maxi | | 1 | imum |
|---|---------|---------|----------------|----------------|----------------|----------------|
| Occupation | | K\$ | | K\$ | <u> </u> | K\$ |
| | Basic | Gross | Basic | Gross | Basic | Gross |
| OVERALL | 12500 | 14521 | 59000 | 74000 | 4400 | 5000 |
| | (12000) | (13542) | (55000) | (60000) | (3000) | (5500) |
| Physical & Life Scientists | 12810 | 14950 | 16500 | 18075 | 9000 | 9445 |
| Chemists | 9250 | 11099 | 9500 | 11458 | 9000 | 10740 |
| Environmental Protection Officers | 12405 | 14793 | 12810 | 15585 | 12000 | 14000 |
| Physicists, Biologists & Geologists etc. | 13300 | 15583 | 16500 | 18075 | 9000 | 9445 |
| Physical & Life Science Technicians | 13515 | 13515 | 19860 | 19860 | 8000 | 9750 |
| Technicians in Chemistry, Physics, Biology & | 10000 | 11667 | 19860 | 19860 | 8000 | 9750 |
| Other Physical & Life Sciences | | | | | | |
| Research Assistants in Physical & Life Sciences | 13758 | 13758 | 15500 | 15500 | 13500 | 13500 |
| Medical & Health Personnels | 41000 | 49000 | 59000 | 62000 | 8000 | 8000 |
| Medical Doctors, Pathologists and Forensic Pathologists | 41965 | 51000 | 59000 | 62000 | 19850 | 19850 |
| Dentists | 26500 | 26500 | 45000 | 45000 | 8000 | 8000 |
| Registered Nurses, Enrolled Nurses, Student Nurses | 10070 | 11027 | 10070 | 11027 | 10070 | 11027 |
| Medical Laboratory Technicians | 15165 | 16694 | 19800 | 19800 | 14330 | 16200 |
| Speech Therapists | 21900 | 21900 | 22000 | 25513 | 21000 | 21000 |
| Other Para-medical & Para-dental Workers | 18005 | 18005 | 18010 | 18010 | 13515 | 13515 |
| Other Medical & Health Workers | 10000 | 13000 | 18000 | 19500 | 9455 | 9455 |
| Engineers | 13000 | 14408 | 20865 | 21667 | 9000 | 9500 |
| Civil/Structural Engineers | 14850 | 16088 | 16830 | 19817 | 9500 | 11292 |
| Building Services Engineers | 11500 | 13000 | 20000 | 21667 | 10000 | 10833 |
| Electrical Engineers | 15913 | 17006 | 16830 | 19658 | 9500 | 9500 |
| Electronic Engineers | 11000 | 12250 | 16280 | 17883 | 9000 | 9950 |
| Mechanical Engineers | 12250 | 14083 | 19760 | 19760 | 10000 | 10833 |
| Industrial/Manufacturing Engineers | 11000 | 12270 | 20000 | 21667 | 9000 | 9750 |
| Computer Engineers | 13250 | 14625 | 14500 | 16083 | 11500 | 13000 |
| Telecommunication Engineers | 12130 | 14021 | 20865 | 20865 | 11000 | 11917 |
| Other Engineers n.e.c. | 12000 | 13217 | 16505 | 19250 | 9500 | 10292 |
| Architects & Surveyors | 14000 | 15167 | 17000 | 28000 | 9500 | 10292 |
| Architects, Landscape Architects | 14000 | 15167 | 15000 | 28000 | 11700 | 12675 |
| Quantity Surveyors | 11300 | 12713 | 16505 | 21242 | 10000 | 10833 |
| Building/Land Surveyors | 16505 | 16505 | 17000 | 21417 | 12600 | 12600 |
| Appraisers, Rating and Valuating Surveyors | 12000 | 16000 | 16505 | 16505 | 9500 | 10292 |
| Traffic Planners, Transport Officers | 13000 | 13000 | 14625 | 14625 | 11500 | 12458 |
| Estate/Maintenance Surveyors | 12000 | 14000 | 16505 | 16505 | 11000 | 11000 |
| Other Architects/Surveyors | 11000 | 11000 | 11000 | 11000 | 11000 | 11000 |
| Aircraft & Ship Officers | 10320 | 14047 | 15000 | 15000 | 7830 | 10443 |
| Marine Engineers | 12000 | 14100 | 12000 | 14100 | 12000 | 14100 |
| Flight Navigators, Aricraft Pilots, Flight Engineers | 15000 | 15000 | 15000 | 15000 | 15000 | 15000 |
| Other Aircraft & Ship Officers | 9433 | 12238 | 11000 | 14667 | 7830 | 10443 |
| Engineering Technicians | 12500 | 14000 | 17000 | 18417 | 10000 | 11667 |
| Technicians : Civil/Structural, Building Services Engineering | 13250 | 14521 | 3 | 1 | i | |
| Other Technicians n.e.c. | 12000 | 13500 | 14000 17000 | 15042 18417 | 12500 10000 | 14000 11667 |

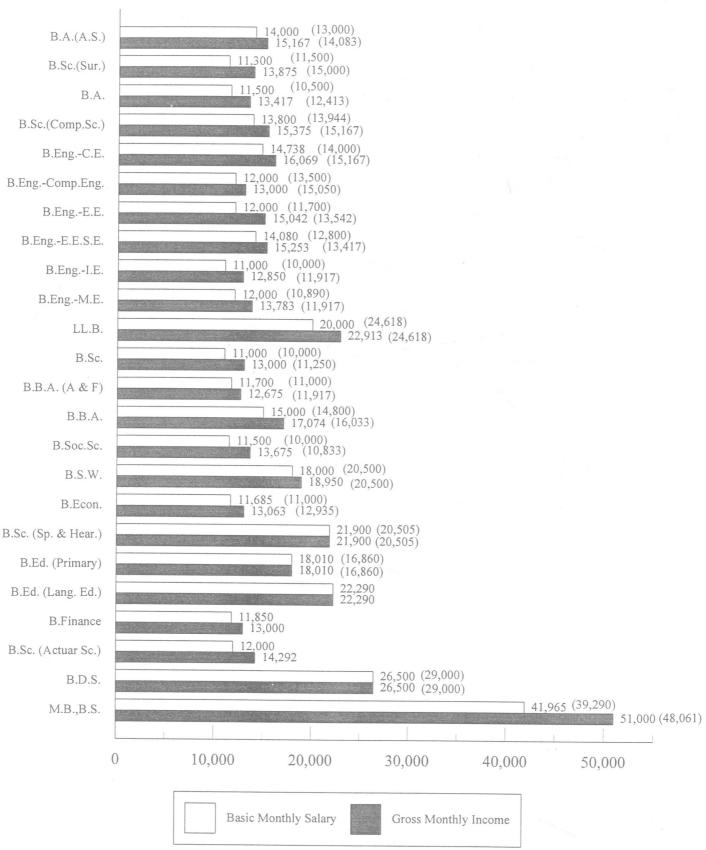
| | 1 | dian | 1 | mum | | imum |
|--|---|----------------|----------------|----------------|--------------|---------------|
| Occupation | | IK\$ | | K\$ | | IK\$ |
| | Basic | Gross | Basic | Gross | Basic | Gross |
| Teachers | 20000 | 20000 | 27900 | 27900 | 8500 | 8500 |
| Teaching Staff in universities and polytechnics Secondary School Teachers | 18788 20535 | 18882 20628 | 22600 | 22600 | 13150 | 13150 |
| Primary School Teachers | 18000 | 18000 | 23000 27900 | 25180 27900 | 8500 9500 | 8500 10792 |
| Special Education Teachers | 17550 | 17550 | 18010 | 18010 | 11000 | 11917 |
| Education Officers, School Principals and Inspectors | 20000 | 20000 | 20865 | 21265 | 9500 | 9500 |
| Other Education Personnels n.e.c. e.g.education method | 13130 | 12253 | 20000 | 20000 | 9000 | 9000 |
| advisors, training officers | | | | | | |
| | | | | | | |
| Economists, Statisticians, Mathematicians | 12225 | 14083 | 54000 | 74000 | 9000 | 9500 |
| Statisticians | 13000 | 14083 | 13000 | 14083 | 13000 | 14083 |
| Actuaries | 12125 | 14396 | 54000 | 74000 | 9000 | 10000 |
| Operational Research Analysts | 16165 | 16165 | 16165 | 16165 | 16165 | 16165 |
| Other Economics/Statistics/Mathematics Related | 12000 | 13633 | 16180 | 16250 | 10000 | 10000 |
| Researchers, e.g. financial researchers, market researchers, etc. | | | | | | |
| Other Research Related Statistical and Mathematical Technicians | 15500 | 12833 | 16165 | 16165 | 9500 | 9500 |
| | | | | | | |
| System Analysts & Computer Programmers | 13000 | 15060 | 22000 | 22000 | 8000 | 10250 |
| Computer Programmers | 13000 | 15120 | 22000 | 22000 | 8000 | 10250 |
| Information Technologists | 14000 | 15708 | 22000 | 22000 | 10000 | 10833 |
| Software Engineers | 11750 | 13000 | 13000 | 15625 | 10500 | 11375 |
| Other Computing Personnels n.e.c. | 12000 | | | 19500 | 10500 | 11000 |
| Other Computing Personners n.e.c. | 12000 | 13250 | 18000 | 19300 | 10300 | 11000 |
| Accountants & Auditors | 77700 | 12/25 | 20075 | 20075 | 0200 | 0002 |
| | 11700 | 12675 | 20875 | 20875 | 8300 | 8992 |
| Government Accountants/Auditors/Accounting Officers | 13000 | 14083 | 13000 | 14083 | 13000 | 14083 |
| Non-government Accountants/Auditors/Accounting | 11700 | 12675 | 20875 | 20875 | 8300 | 8992 |
| Officers (including Trainees) | CANADA AND AND AND AND AND AND AND AND AN | | | | | |
| Tax Professionals | 12000 | 13000 | 15000 | 16250 | 11700 | 12675 |
| Other Accountants/Auditors n.e.c. | 11700 | 12675 | 11700 | 12675 | 11700 | 12675 |
| | | | | | | |
| Religious Workers | 8240 | 13700 | 14440 | 14440 | 8120 | 11120 |
| Ministers in religion and related member of religious order | 8240 | 13700 | 14440 | 14440 | 8120 | 11120 |
| | | | | | | |
| Authors, Journalists & Related Writers | 10000 | 11616 | 30000 | 40000 | 5000 | 5000 |
| Radio & TV Producers/Script-writers | 10000 | 10833 | 30000 | 40000 | 8000 | 9917 |
| Advertising Copywriters | 10000 | 10833 | 10000 | 13833 | 9000 | 9750 |
| Editors, Journalists, Reporters | 10000 | 11658 | 18000 | 19500 | 9000 | 9750 |
| Public Relation Officers | 12000 | 13000 | 16500 | 17188 | 5000 | 5000 |
| Other Journalists and Writers | 10000 | 11083 | 11000 | 12833 | 9500 | 10000 |
| | | | | · | | |
| Artists | 10000 | 10833 | 10000 | 10833 | 10000 | 10833 |
| Commercial Artists & Designers | 10000 | 10833 | 10000 | 10833 | 10000 | 10833 |
| oommercial A table to Designers | 10000 | 10000 | | | | |
| Legal Personnels | 12000 | 13000 | 19000 | 19000 | 9500 | 10292 |
| Other Legal Personnels | 12000 | 13000 | 19000 | 19000 | 9500 | 10292 |
| Omor Dogar i orsormors | 12000 | 15000 | 17000 | 17000 | | |
| Other Professionals & Technical Personnels | 18915 | 18915 | 21955 | 25513 | 7700 | 8342 |
| Social Workers | 21900 | 21900 | 21955 | 25513 | 10000 | 10000 |
| | 11000 | 11917 | 18915 | 18915 | 10000 | 10500 |
| Librarians, Curators, Archivists | 1 | 1 | l | 1 | 1 | |
| Interpreters/Translators | 17000 | 18417 | 20000 | 21667 | 9500 | 9500 |
| Company Secretaries | 11700 | 12675 | 13800 | 15250 | 8200 | 9183 |
| Building & Safety Inspectors | 12000 | 13700 | 12000 | 13700 | 12000 | 13700 |
| Other Professional & Technical Workers n.e.c. e.g. sociologists | 14500 | 15000 | 21000 | 21000 | 7700 | 8342 |

| Occupation | | dian K\$ | Maxi Hk | | | imum K\$ |
|---|---------------|----------------|---------------|----------------|--------------|--------------|
| O COUPAINON | Basic | Gross | Basic | Gross | Basic | Gross |
| | | | | | | |
| Managers | 11500 | 13542 | 18000 | 19750 | 9800 | 10617 |
| General Managers and Administration Managers | 11000 | 12417 | 15000 | 16292 | 11000 | 11170 |
| Research & Development Managers | 16500 | 19750 | 16500 | 19750 | 16500 | 19750 |
| Transport Operations Managers and Operation Managers | 12500 | 13542 | 12500 | 13542 | 12500 | 13542 |
| Production Managers | 11000 | 15417 | 11000 | 15417 | 11000 | 15417 |
| Wholesale & Retail Trade Managers | 15000 | 16250 | 15000 | 16250 | 9800 | 10617 |
| Others Managerial Personnels n.e.c. | 15000 | 16250 | 18000 | 19500 | 12000 | 13000 |
| Business Professionals | 11000 | 12500 | 30000 | 64250 | 5000 | 5000 |
| Marketing/Sales Executives/Sales Supervisors | 10500 | 12333 | 20865 | 37933 | 5000 | 5000 |
| Shipping/Airline/Transport Executives | 10000 | 12417 | 16000 | 18233 | 8495 | 10703 |
| Commercial & Technical Salesmen | 9900 | 13225 | 12000 | 64250 | 9000 | 9750 |
| Trading Executives/Merchandisers/Buyers and Purchasing Agents | 11000 | 11917 | 20835 | 27667 | 7000 | 7000 |
| Personnel/Administrative/Management Executives | 10905 | 11917 | 30000 | 40400 | 8500 | 8500 |
| Management Consultants | 14500 | 16267 | 17000 | 19417 | 14500 | 15708 |
| Bank Executives | 11000 | 12833 | 18000 | 26251 | 8000 | 8000 |
| Finance Executives | 12000 | 14000 | 23000 | 24917 | 7500 | 10833 |
| Customer Service Officers | 10900 | 12455 | 16000 | 28221 | 7500 | 8125 |
| Organization and Methods Officers | 8000 | 11667 | 8000 | 11667 | 8000 | 11667 |
| Estate Development/Management Officers | 10500 | 11917 | 20000 | 23025 | 5000 | 8917 |
| Other Executives e.g. consumer council officers, | 11000 | 12833 | 22300 | 25417 | 7000 | 9750 |
| project executives, customer support officers | | | | | | |
| | | | | | | |
| Insurance, Real Estate & Business Services Salesmen | 10000 | 12250 | 19860 | 25000 | 5500 | 9967 |
| Insurance Salesmen & Underwriters | 10000 | 10833 | 10000 | 20000 | 8000 | 10000 |
| Insurance Executives | 10500 | 11375 | 12500 | 13542 | 9500 | 10292 |
| Securities Salesmen, Brokers | 14000 | 16000 | 16000 | 16333 | 13000 | 14083 |
| Real Estate Salesmen | 10000 | 16000 | 19860 | 25000 | 5500 | 10000 |
| Other Financial, Real Estate & Business Service Workers | 9500 | 10992 | 12000 | 19000 | 9200 | 9967 |
| e.g. auctioneers and loss adjusters | | | | | | |
| Government Officals | 20850 | 20855 | 33355 | 33355 | 8000 | 10000 |
| Administrative Officers | 33000 | 33000 | 33355 | 33355 | 30000 | 30000 |
| Assistant Labour Officers | 19860 | 19860 | 20865 | 28667 | 8000 | 19860 |
| Assistant Librarians | 10000 | 11667 | 10000 | 11667 | 10000 | 11667 |
| Assistant Trade Officers | 19860 | 19860 | 19869 | 19869 | 19860 | 19860 |
| Executive Officers | 20865 | 20865 | 21000 | 21000 | 11700 | 12675 |
| Hospital Administrators | 20865 | 24307 | 20865 | 24307 | 20865 | 24307 |
| Housing Officers | 11000 | 11917 | 11000 | 11917 | 11000 | 11917 |
| Information Officers | 19860 | 19860 | 19890 | 20690 | 19860 | 19860 |
| Manager, Cultural Services | 14930 | 14930 | 19860 | 19860 | 10000 | 10000 |
| Others | 18000 | 18000 | 33355 | 33355 | 9750 | 11063 |
| Clerical & Related Workers | 10000 | 11147 | 20000 | 25667 | 8000 | 8000 |
| Stenographic Secretaries and Personal Secretaries, n.e.c. | 11050 | 12117 | 20000 | 25667 | 8000 | 8000 |
| Electronic Computer Operators & Other Calculating Machine | 8000 | 8000 | 10000 | 10833 | 8000 | 8000 |
| Operators | 1 | | | | | |
| , - | | ì | | | | |
| Tax Inspectors (government), Ledger Clerks, Cashiers, Bank Tellers | 11000 | 13324 | 18810 | 18810 | 9000 | 9000 |
| Tax Inspectors (government), Ledger Clerks, Cashiers, Bank Tellers Air Transport Supervisors, Flight Operation Officers | 11000 9473 | 13324 11118 | 18810 9500 | 18810 12792 | 9000 9445 | 9000 9445 |

| Occupation | 1 | edian K\$ | Maxi Hi | imum K\$ | 1 | imum K\$ |
|---|-------|--------------|------------|-------------|-------|-------------|
| | Basic | Gross | Basic | Gross | Basic | Gross |
| Proof-Readers, Office Machine Operations, Stock Clerks | 9500 | 10292 | 12000 | 13000 | 8500 | 9245 |
| Sales/Service Workers | 10000 | 14000 | 13500 | 17417 | 4400 | 10833 |
| Shop Salespersons e.g. wholesale & retail salesmen | 10000 | 14000 | 13500 | 15250 | 8515 | 10833 |
| Air Hostesses | 9113 | 13950 | 11000 | 17417 | 4400 | 12994 |
| Protective Service Workers | 28910 | 28910 | 30610 | 30610 | 10500 | 11375 |
| Policemen, Detectives | 30610 | 30610 | 30610 | 30610 | 30600 | 30600 |
| Fire Officers, Firemen, Ambulance Officers | 28910 | 28910 | 28910 | 28910 | 11000 | 11917 |
| Prison Guards, Prison Officers Correctional Services Officers | 24700 | 28817 | 24700 | 28817 | 24700 | 28817 |
| Other Disciplined Protective Service Workers | 17850 | 17850 | 29000 | 29550 | 10500 | 11375 |
| e.g. ICAC and customs & excise officers | | | | | | |
| Other Service Workers | 13795 | 14253 | 16590 | 16590 | 11000 | 11917 |
| All Other Sorts of Service Workers | 13795 | 14253 | 16590 | 16590 | 11000 | 11917 |
| Production & Related Workers | 9500 | 10292 | 9500 | 10292 | 9500 | 10292 |
| Production supervisors and foremene in all industrial Enterprise, | 9500 | 10292 | 9500 | 10292 | 9500 | 10292 |
| all sorts of Production and Related Workers, Transport | | | | | | |
| Equipment Operators & Labourers | | | | | | |
| Occupations not elsewhere classified | 11000 | 11958 | 18595 | 21083 | 9000 | 9750 |
| Workers Reporting Occupations unidentifiable or | 15000 | 16165 | 16165 | 16250 | 10500 | 11375 |
| inadequately described | | | | | | |
| Workers Not Reporting Any Occupation | 10550 | 12325 | 19800 | 28750 | 8000 | 10000 |

[#] Figures in brackets are for 1996

6. BASIC MONTHLY SALARY/GROSS MONTHLY INCOME BY CURRICULUM (1997 BACHELOR'S DEGREE)



^{*} This chart excludes B.Sc. (Biomed.Sc.) as only one graduate was involved.

[#] Figures in brackets are for 1996

7. QUALIFICATIONS REQUIRED BY OCCUPATION (1997 BACHELOR'S DEGREE)

| | To | tal | Postgr | aduate | Postgr | aduate | First-I | Degree | Sub- | degree | Seco | ndary | Ot | hers |
|--|------|-----|--------|--------|--------|--------|---------|--------|------|--------|------|-------|-----|------|
| Curriculum | | | Deg | gree | Certi | ficate | | | | | Sch | nool | | |
| | No. | % | No. | % | No. | % | No. | % | No. | % | No. | % | No. | % |
| B.A.(Arch.Studies) | 49 | 100 | 9 | 18.4 | | | 40 | 81.6 | | | | | | |
| B.Sc.(Surveying) | 45 | 100 | 1 | 2.2 | 1 | 2.2 | 40 | 88.9 | 3 | 6.7 | | : | | |
| B.A. | 372 | 100 | 26 | 7.0 | 5 | 1.3 | 244 | 65.6 | 26 | 7.0 | 47 | 12.6 | 24 | 6.5 |
| B.Sc.(Comp.Sc.) | 59 | 100 | 2 | 3.4 | | | 55 | 93.2 | 1 | 1.7 | | | 1 | 1.7 |
| B.Eng Civil & Structural | 82 | 100 | | | | | 80 | 97.6 | 2 | 2.4 | | | | |
| B.Eng Computer | 39 | 100 | | | | | 35 | 89.7 | 4 | 10.3 | | | | |
| B.Eng Electrical & Electronic | 74 | 100 | | | | | 63 | 85.1 | 3 | 4.1 | 2 | 2.7 | 6 | 8.1 |
| B.Eng E.E.S.E. | 8 | 100 | | | | | 6 | 75.0 | 2 | 25.0 | | | | |
| B.Eng Industrial & Manufacturing Systems | 63 | 100 | 5 | 7.9 | | | 50 | 79.4 | 7 | 11.1 | | | 1 | 1.6 |
| B.Eng Mechanical | 76 | 100 | 8 | 10.5 | | | 56 | 73.7 | 11 | 14.5 | 1 | 1.3 | | |
| LL.B. | 5 | 100 | | | | | 4 | 80.0 | 1 | 20.0 | | | | |
| B.Sc. | 285 | 100 | 9 | 3.2 | | | 194 | 68.1 | 32 | 11.2 | 43 | 15.1 | 7 | 2.5 |
| B.B.A.(Acc. & Fin.) | 92 | 100 | 14 | 15.2 | | | 74 | 80.4 | | | 2 | 2.2 | 2 | 2.2 |
| B.B.A. | 19 | 100 | | | | | 16 | 84.2 | 2 | 10.5 | 1 | 5.3 | | |
| B.Soc.Sc. | 96 | 100 | 5 | 5.2 | 1 | 1.0 | 83 | 86.5 | 1 | 1.0 | 5 | 5.2 | 1 | 1.0 |
| B.S.W. | 61 | 100 | 5 | 8.2 | | | 41 | 67.2 | 9 | 14.8 | 5 | 8.2 | 1 | 1.6 |
| B.Econ. | 104 | 100 | 7 | 6.7 | | | 88 | 84.6 | 3 | 2.9 | 5 | 4.8 | 1 | 1.0 |
| B.Sc.(Sp. & Hear.) | 18 | 100 | 1 | 5.6 | | | 17 | 94.4 | | | | | | |
| B.Ed.(Primary Ed.) | 28 | 100 | 1 | 3.6 | 2 | 7.1 | 9 | 32.1 | 7 | 25.0 | | | 9 | 32.1 |
| B.Ed.(Lang. Ed.) | 27 | 100 | 3 | 11.1 | 4 | 14.8 | 18 | 66.7 | 2 | 7.4 | | | | |
| B.Finance | 28 | 100 | | | | | 27 | 96.4 | | | 1 | 3.6 | | |
| B.Sc.(Actur. Sc.) | 17 | 100 | 1 | 5.9 | | | 14 | 82.4 | | | 1 | 5.9 | 1 | 5.9 |
| TOTAL | 1647 | 100 | 97 | 5.9 | 13 | 0.8 | 1254 | 76.1 | 116 | 7.0 | 113 | 6.9 | 54 | 3.3 |

^{*} This table excludes M.B.,B.S. & B.D.S. graduates.

^{**} No Response = 33

8. NON-GRADUATE APPOINTMENTS BY JOB NATURE (1997 BACHELOR'S DEGREE)

| r | | | | | | ······ | | · | | | | | · | | | | | | | | |
|--|-------|--------|------|---------|--------|--------|--------|----------|--------|--------|-------|--------|---------|--------|--------|--------|---------|-------|------------|--------|-------------|
| | | B.Sc. | | B.Sc. | | Comp. | | | | | | | B.B.A. | | B.Soc. | | | B.Ed. | B.Ed. | | B.Sc. |
| Occupation | Total | (Sur.) | B.A. | (C.Sc.) | C.E. | E. | E.E. | E.E.S.E. | I.E. | M.E. | LL.B. | B.Sc. | (A & F) | B.B.A. | Sc. | B.S.W. | B.Econ. | | (Lang.Ed.) | B.Fin. | (Actur.Sc.) |
| | (%) | (%) | (%) | (%) | (%) | (%) | (%) | (%) | (%) | (%) | (%) | (%) | (%) | (%) | (%) | (%) | (%) | (%) | (%) | (%) | (%) |
| | | | | | | | | | | | | | | | | | | | 1 | | |
| Physical & Life Scientists | 1 | | | | | | | | | | | I | | | | | | | | | |
| | (0.4) | | | | | | | | | | | (1.3) | | | | | | | 1 | | |
| | | | | | | | | | | | | | | | | | | | l | | |
| Physicists, Biologists & Geologists etc. | 1 | | | | | | | | | | | 1 | | | | | | | | | |
| | (0.4) | 1 | | | | | | | | | | (1.3) | | | | | | | | | |
| | | | | | | | | | | | | | ļ | | | | | | | | |
| Physical & Life Science | 2 | | | | | | | | | | | 2 | | | | | | | | | |
| Technicians | (0.9) | | | | | | | | | | | (2.7) | | | | | | | | | |
| | | | | | | | | | | | | | | | | | | | | | |
| Technicians in Chemistry, Physics, | 2 | | | | | | | | | | | 2 | | | | | | | | | 1 |
| Biology & Other Physical & Life Sciences | (0.9) | | | | | | | | | | | (2.7) | | | | | | | | | |
| | | | | | | | | | | | | | | | | | | | | | |
| Medical & Health | 8 | | | | | | | | | | | 8 | | | | | Ì | | | | |
| Personnels | (3.5) | | | | | | | | | | | (10.7) | | | | | | | | | İ |
| | | | | | | | | | | | | | | | | | | | | | |
| Registered Nurses, Enrolled Nurses, | 1 | | | | | | | | | | | 1 | | | | | | | | | |
| Student Nurses | (0.4) | | | | | | | | | | | (1.3) | | | | | | | | | |
| | | | | | | | | | | | | | | | | | ĺ | | | | |
| Medical Laboratory Technicians | 2 | | | | | | | | | | | 2 | 1 | | | | 1 | | | | |
| | (0.9) | | | | | | | | | | | (2.7) | • | | | | | | | | |
| | | | | | | | | | | | | | | | | | | | | | |
| Other Para-medical and Para-dental | 4 | | | | | | | | | | | 4 | 1 | | | | | | | | |
| Workers | (1.8) | | | | | | | | | | | (5.3) | 1 | | | | | | | | |
| | | | | | | | | | | | | | ĺ | | | | 1 | | | | |
| Other Medical & Health Workers | 1 | | | | | | | | | | | 1 | | | | | | | | | |
| | (0.4) | | | | | | | | | | | (1.3) | | | | | | | | | |
| | | | | | | | | | | | | | | | | | | | | | |
| Engineers | 20 | | | | 1 | | 2 | 2 | 4 | 11 | | | | | | | | | | | |
| | (8.8) | | | | (50.0) | | (40.0) | (100.0) | (57.1) | (91.7) | | | | | | ł | | | | | |
| | | | | | | | | | | | | | | | | | | | | | |
| Civil/Structural Engineers | 1 | | | | 1 | | | | | | | | | | | | l | | | | |
| | (0.4) | | | | (50.0) | | | | | | | | | | | | | | | | |
| | | | | | | | | | | | | | | | | | | | | | |
| Building Services Engineers | 6 | | | | | | | | | 6 | | | | | | | | | | | |
| | (2.6) | | | | | | | | | (50.0) | | | | | | | | ļ | | | |
| | | | | | ĺ | | | | | | | | 1 | | | | l | | | | |
| Electrical Engineers | 1 | | | | | | | 1 | | | | | | | | | | | | | |
| | (0.4) | | | | | | | (50.0) | | | | | | | | | | | | | 1 |
| | | | | | | | | | | | | | | | | | | | | | |
| Electronic Engineers | 1 | | | | | | 1 | | | | | | | | | | | | | | |
| | (0.4) | | | | | | (20.0) | | | | | | | | | | | | | | |
| | | | | | | | | | | | | | | | | | 1 | | | | } |

| | | B.Sc. | | B.Sc. | | Comp. | | I | | | | | B.B.A. | | B.Soc. | I | I | B.Ed. | B.Ed. | | B Sc. |
|--|---------|----------|---------|--------|---------|-------|--------|----------|--------|--------|-------|-------|---------|----------|--------|--------|---------|-----------|-------|----------|-------------|
| Occupation | Total | (Sur.) | B.A. | (C.Sc) | C.E. | E. | EE. | E.E.S.E. | I.E | M.E. | LL.B. | B.Sc. | (A & F) | B.B.A. | Sc. | B.S.W. | B.Econ. | (Primary) | | B.Fin. | (Actur.Sc.) |
| | (%) | (%) | (%) | (%) | (%) | (%) | (%) | (%) | (%) | (%) | (%) | (%) | (%) | (%) | (%) | (%) | (%) | (%) | (%) | (%) | (%) |
| | | | | | | | | | | | | | | | | | | | | | |
| Mechanical Engineers | 3 | | | | | | | | | 3 | | | | | | | | • | | 1 | |
| · | (1.3) | | | | | | | | | (25.0) | | | | | | | | | ' | | |
| | | | | | | | | | | | | | | | | | | | ! | | |
| Industrial/Manufacturing Engineers | 3 | | | | | | | 1 | 1 | 1 | | | | | | | | | 1 | | 1 |
| | (1.3) | | | | | | | (50.0) | (14.3) | (8.3) | | | | | | | | | ' | | |
| | | | | | | | | | | | | | | | | | | | | | |
| Computer Engineers | 1 | | | | | | | | 1 | | | | | | | 1 | İ | | ' | | |
| | (0.4) | | | | | | | | (14.3) | | | | | | | | | | 1 ' | | |
| | | | | | | | | | | | | | | | | 1 | | | | | |
| Telecommunication Engineers | 1 | | | | | | 1 | | | | | | | | | | | | | | |
| | (0.4) | | | | | | (20.0) | | | | | | 1 | | | | | | | l | |
| | | 1 | | | | | | | | | | | | 1 | | 1 | | | 1 | | |
| Other Engineers n.e.c. | 3 | | | | | | | | 2 | 1 | | | | | | | | | , | | |
| | (1.3) | | | | | | | | (28.6) | (8.3) | | | | 1 | | l | | | | | |
| | | | | | | | ļ | | | | | | | | | | | | | | |
| Architects & Surveyors | 3 | 2 | | | 1 | | Ì | | | | | | | | | | | | | | |
| | (2.3) | (66.7) | | | (50.0) | | | | | | | | | | | | | | | 1 | |
| | | | | | | | | | | | | | | | | | | | | 1 | |
| Quantity Surveyors | 1 | 1 | | | | | | | | | | | | | | - | | | [] | | |
| | (0.4) | (33.3) | | | | | | | | | | | | | | | | | () | ! | 1 1 |
| | 1. | ۱. | | | | | | | | | | | | | | | | | (| i ' | 1 1 |
| Building/Land Surveyors | 1 (0.4) | 1 (22.2) | | | | | | | | | | | | | | | | | 1 1 | i ' | |
| | (0.4) | (33.3) | | | | | | | | | | | | | | | | | | 1 | |
| Targer Blancar Transport Officers | 1 | | į | | 1 | | | | | | | | | İ | | | | | | i ' | |
| Traffic Planners, Transport Officers | (0.4) | | | | (50.0) | | | | | | | | | | | | | | i 1 | 1 ' | |
| | (0.4) | I | | | (30.0) | | | | | | | | | | | | | | | i ' | 1 |
| Aircraft & Ship Officers | 4 | | 2 | | | | | | | | | 2 | | | | | | | | | |
| Sinciage at Single Officers | (1.8) | | (2.8) | | | | | | | | | (2.7) | | | | | | | i l | , , | 1 |
| | (2.0) | 1 | () |) |] | | | | | | | () | | <u> </u> | | | | |) | , , | 1 1 |
| Flight Navigators, Aircraft Pilots, Flight | 1 | | | | | | | | | | | 1 | | | | | | | | , ! | |
| Engineers | (0.4) | | | |] | | | | | | | (1.3) | | | | | | | 1 | ! | 1 1 |
| | (/ | | | | | | | | | | | ``´ | | | | | | | | , 1 | 1 1 |
| Other Aircraft & Ship Officers | 3 | | 2 | | | | ĺ | | | | | 1 | | | | | | | | , , | 1 1 |
| | (1.3) | | (2.8) | | l | | | | | | | (1.3) | | | | | | | | | |
| | 1 ' ' | 1 | ` ′ | | l | | | | | | | , , | | | | | | | | i 1 | 1 1 |
| Engineering Technicians | 2 | 1 | | | | | | | | 1 | | 1 | | | | | | | | | |
| | (0.9) | | | | | | | | | (8.3) | | (1.3) | | | | | | | 1 | , ! | 1 |
| | | | | | | | | | | | | | | | | | | | . 1 | , 1 | |
| Technician :Civil/Structural, Building | 1 | | 1 | | 1 | | 1 | | | 1 | | | | | | | | | | , ! | (|
| Services Engineering | (0.4) | | | | | 1 | | | | (8.3) | | | | | | | | | . 1 | , ! | |
| | | | l | | | | | | | | | | | | | | | | i 1 | , , | |
| Other Technicians n e c. | 1 | | | | | | | | | | | 1 | | | | | | | | , , | |
| | (0.4) | | | | | | | | | | | (1 3) | | | | | | | , 1 | . ! | |
| | | | <u></u> | | | L | | | | | | | | | | | | | | , 1 | 1 |
| | | | | | | | | | | | | | | •••••• | | | | · | | | 4 |

| | T | B.Sc. | Ι | B.Sc. | Γ | Comm | I | Ι | | I | · | [| B B.A. | T | B.Soc. | Γ | I | B Ed. | B.Ed. | · · · · · · · · · · · · · · · · · · · | B.Sc. |
|--|---------|----------|---------------|--------------|------|-------------|------|----------|--------|--------------|--------------|----------|--------------|--------------|--------------|--------------|--------------|-------------------|-------------------|---------------------------------------|-------------|
| Occupation | Total | (Sur.) | B.A. | (C.Sc.) | C.E. | Comp. E. | EE. | E.E.S.E. | I.E. | M.E. | LL.B. | B Sc. | (A & F) | B.B.A | Sc Sc | BS.W. | B.Econ | (Primary) | (Lang.Ed.) | B.Fin. | (Actur.Sc.) |
| | (%) | (%) | (%) | (%) | (%) | (%) | (%) | (%) | (%) | (%) | (%) | (%) | (%) | (%) | (%) | (%) | ľ | (*illiary) (%) | (Lang.Eu.) (%) | (%) | (%) |
| | 1 (/*/ | (/0) | (/8) | (70) | (70) | (%) | (70) | (76) | (/0) | (/0) | (/8) | (70) | (/8) | (70) | (70) | (70) | (%) | (70) | (70) | (70) | (70) |
| Teachers | 24 | | 13 | | | | l | | | | | 2 | | | | | | 7 | 2 | | |
| | (10.5) | | (18.1) | | | | | | | | | (2.7) | l | | | | | (100.0) | | | |
| | (10.5) | | (10.1) | | | | l | | | | | (2.7) | | | | | | (100.0) | (100.0) | | |
| Teaching Staff in universities and | 1 | | 1 | | | | | | | l | | | | | | | | | | | |
| polytechnics | (0.4) | | Į. | | | | | | | | | | | | | | | | | | |
| polytecianes | (0.4) | | (1.4) | | | | | | | | | | 1 | | | | | 1 | | | |
| Secondary School Teachers | 6 | | 4 | | | | | | | | | 1 | | | | | | 1 | | | |
| decondary school reachers | (2.6) | | 1 | | Ì | | | | | l | | (1.3) | | | | | | 1 | | | |
| | (2.0) | | (5.6) | | | | | | | | | (1.3) | | 1 | | | 1 | (14.3) | | | |
| Primary School Teachers | 16 | | | | | | | | | | | 1 | | | | | | ١. | | | |
| rimary School Teachers | 1 | | 8 | | | | | | | ĺ | | i | | | | | | 5 | 2 | | l |
| | (7.0) | | (11.1) | | | | | | | | | (1.3) | | | | | | (71.4) | (100.0) | | |
| Consideration Total | 1 . | |] | | | | | | | | | | | | | | | ١. | | | |
| Special Education Teachers | 1 (0.4) | | | | | | | | | İ | | | | | | | | 1 (142) | | | |
| | (0.4) | | | | | | | | | | | | | | | | | (14 3) | | | |
| Economists, Statisticians & | 2 | | , | | | | | ļ | | | | 1 | | | | | 1 | | | | |
| Mathematicians | | | 1 | | | | | | | 1 | | } | | 1 | | | l | | l | | |
| Mainematicians | (0.9) | | (1.4) | | | | | | | | | (1.3) | | | | | | ł | | | |
| o. P. J. M. J. J. | | | ١. | | | | | | | | | | l | | l | | 1 | | | | 1 |
| Other Economics/Statistics/ | 2 | | 1 | | | | | | | 1 | | 1 | | | 1 | | | 1 | 1 | | 1 |
| Mathematics Related Researchers n.e.c. | (0.9) | | (1.4) | | | | | | | 1 | | (1.3) | | | | 1 | | 1 |] | | |
| e.g. financial researchers, | | | | | | | | | | | | | | | | | | 1 | | | |
| market researchers, etc. | | | | | | | | | | | | | | | | | 1 | | | | |
| System Analysts & Computer | 7 | | | 1 | | 4 | | | I | | | 1 | | | | | | | | | + |
| Programmers | (3.1) | | | (100.0) | | (100.0) | | | (14.3) | l | | (1.3) | | 1 | 1 | | | 1 | | | 1 |
| | (5.2) | | | (200.0) | | (200.0) | | | (1.00) | | | ,, | 1 | | | 1 | | | | | |
| Computer Programmers | 5 | | | ١, | | 2 | | | 1 | 1 | | ۱ ، | | | | } | | | | 1 | |
| Computer Programmers | (2.2) | | | (100.0) | | (50.0) | | | (14.3) | | | (1.3) | l | | | - | | 1 | | | |
| | (2.2) | | | (100.0) | | (30.0) | | | (14.5) | | | (1.5) | | | l | | | 1 | | | |
| Software Engineers | 2 | | | | | 2 | | | | | | | | | 1 | | | 1 | | | |
| Software Engineers | | | | | | (50.0) | | | | | | | | | | | | | | İ | |
| | (0.9) | | | | | (30.0) | | | | | | | | | 1 | | | | | | |
| Accountants & Auditors | 5 | | 1 | | | | | | | | | 2 | | | | | 2 | | | | + |
| PICCOMMUNIC OF LINGUIALS | (2.2) | | (1.4) | | | | | | | l | | (2.7) | | | | | (25.0) | | | l | |
| | (2.2) | | (x.*/) | | | | | | | | | 12.77 | 1 | | | | (23.0) | | | | |
| Non-communit Assessment / Assessment | | | , | | | | | | | | | 1 | | | | | , | | | | |
| Non-government Accountants/Auditors/ | 5 | | 1 | | | | | | | | | 2 | | | | | 2 | 1 | | 1 | |
| Accounting Officers (including Trainees) | (2.2) | | (1.4) | | | | | | | | | (2.7) | | | | | (25.0) | | | | |
| Authors Journalists & | 7 | ļi | 6 | | | | | | | | | 7 | | | | | | | | | + |
| Authors, Journalists & | 1 1 | | 6 | | | | | | | | | 1 |] | | | | | | | | |
| Related Writers | (3.1) | | (8.3) | | | | | | | | | (1.3) | | | | | | | | | |
| n !! a | | | _ | | | | | | | | | | | 1 | | | | | | | |
| Radio & TV Producers/Script-writers | 3 | | 3 | | | | | | | | | | | | | | | | | | |
| | (1.3) | | (4.2) | | | | | | | | | | | | | | | | |] | |
| | | | | | | | | | | | | | 1 | 1 | 1 | | 1 | | | | |
| | | <u>L</u> | | | | | | L | | <u> </u> | l | <u> </u> | L | <u></u> | 1 | <u>L</u> | <u></u> | <u> </u> | <u> </u> | <u> </u> | |

| | | B.Sc. | | B.Sc. | | Comp. | | | | Ι | T | Ι | D D A | | B C | 1 | T | I nea | l pri | | D.C. |
|---|--------|----------|--------------|---------|-------|-------|--------|----------|--------|----------|---------|----------|-------------------|----------|--------|--------------|----------|--------------------|---------------------|--------|---------------------|
| Occupation | Total | (Sur.) | B.A. | (C.Sc.) | C.E. | E. | E.E. | E.E.S.E. | I.E. | M.E. | LL.B. | B.Sc. | B.B.A. (A & F) | B.B.A. | B Soc. | B.S.W. | B.Econ. | B Ed. (Primary) | B.Ed. (Lang Ed.) | B.Fin. | B.Sc (Actur.Sc.) |
| Occupation | (%) | (%) | (%) | (%) | (%) | (%) | (%) | (%) | (%) | (%) | (%) | (%) | (%) | (%) | (%) | (%) | (%) | (%) | (%) | (%) | (%) |
| | , , , | <u> </u> | ` | ``. | , , , | | | , | \\` | (, | (| (, | () | (, | 1.5 | (/-5/ | (,,, | 1.07 | (,,, | (/// | (,,, |
| Editors, Journalists, Reporters | 2 | | 1 | | | | | | | | | 1 | | | | | | | | | |
| | (0.9) | | (1.4) | | | | | | | | | (1.3) | | | | | | | | | |
| | | | | | | | | | | l | | | 1 | | | | | | | | |
| Public Relation Officers | 1 | | 1 | | | | | | | | | | | | | | | | | | |
| | (0.4) | | (1.4) | | | | | | | | | | | | | | | | | | |
| Other Jesses Historical Western | , | | 1 | | | | | | | | | | | | | | | | | | |
| Other Journalists and Writers e.g. author, critic | (0.4) | | (1.4) | | | | | | | | | | | | | | | | | | |
| e.g. author, circle | (0.4) | | (1.4) | | | | | | | | | | | | | | | l | | | 1 |
| Legal Personnels | 5 | | 5 | | | | | | | | | | | | | | | <u> </u> | | | |
| | (2.2) | | (6.9) | | | | | | | | | | | | | | | | | | |
| T. I. | | | | | | | | | | | | | | [| | | | | | | |
| Other Legal Personnels | 5 | | 5 | | | | | | | 1 | | | | | | | | | | | |
| | (2.2) | | (6.9) | | | | | | | | | | | | | | | | | | |
| Other Professionals & | 11 | | 2 | | | | | | | <u> </u> | | 2 | | | ļ | 6 | 1 | | | | |
| Technical Personnels | (4.8) | | (2.8) | | | | | | | | | (2.7) | | | | (42.9) | (12.5) | | | | |
| | , , | | | | | | | | | | | | | | | () | () | | | | |
| Social Workers | 6 | | | | | | | | | | | | | | | 6 | | | | | |
| | (2.6) | | | | | | | | | | | | | | | (42.9) | | | | | |
| | | | | | | | | | | | | | | | | | | | | | |
| Librarians, Curators, Archivists | 2 | | | | | | | | | | | 1 | | | | | 1 | | | | |
| | (0.9) | | | | | | | | | | | (1.3) | | | | | (12.5) | | | | |
| Interpreters/Translators | 2 | | 2 | | | | | | | | | | | | | | | | | | |
| | (0.9) | | (2.8) | | | | | | | | | | | | | | | | | | |
| | | | | | | | | | | | | | | | | | | | | | |
| Company Secretaries | 1 | | | | | | | | | | | 1 | | | | | | | | | |
| | (0.4) | | | | | | | | | | | (1.3) | | | | | | | | | |
| | 1 | | | | | | | | | | | 1 | | | | | | | | | |
| Managers | (0.4) | | | | | | | | | | | (1.3) | | | | | | | | | |
| | 17 | | | | | | | | | | | 12.07 | | | | | | | | | |
| General Managers and Administration | 1 | | | | | | | | | | | 1 | | | | | | | | | |
| Managers | (0.4) | | | | | | | | | | | (1.3) | | | | | | | | | |
| | | | | | | | | | | | | | | | | | | | | | |
| Business Professionals | 74 | | 25 | | | | 3 | | 1 | | 1 | 34 | | 2 | 2 | 3 | 3 | | | | |
| | (32.5) | | (34.7) | | | | (60.0) | | (14.3) | | (100.0) | (45.3) | | (66.7) | (33.3) | (21.4) | (37.5) | | | | |
| | 25 | | 7 | | | | | | | | | | | , | 2 | | | | | | |
| Marketing/Sales Executives/Sales | (11.0) | | (9.7) | | | | | | | 1 | | (16.0) | | (33.3) | (22.2) | (14.2) | 1 (12.5) | | | | |
| Supervisors | (11.0) | | (5.7) | | | | | | | | | (16.0) | | (33.3) | (33.3) | (14.3) | (12.5) | | | | |
| Shipping/Airline/Transport Executives | 4 | | 4 | | | | | | | | | | | | | | | | | | |
| Surperior | (1.8) | | (5.6) | | | | | | | | | | | | | | | | | | |
| | | <u> </u> | | | | | | | | | | | | | | | | | | | |

| | | 1 | | | · | | | · | | | | T | T | | | | | | | | T - 5 - 6 |
|---|-------|----------|-------------|---------|------|-------|--------|----------|-------------|----------|----------|--------|---------|--------|----------|---------|--------------|--------------|------------|-----|--------------|
| | į. | B.Sc. | | B.Sc. | | Comp. | } | | | | | | B.B.A. | | B.Soc. | | | B.Ed. | B.Ed. | | B.Sc. |
| Occupation | Total | (Sur.) | B.A. | (C.Sc.) | C.E. | E. | E.E. | E.E.S.E. | I.E. | M.E. | LL.B. | B Sc. | (A & F) | B.B.A. | Sc. | B.S.W. | B.Econ. | (Primary) | (Lang.Ed.) | | (Actur.Sc.) |
| | (%) | (%) | (%) | (%) | (%) | (%) | (%) | (%) | (%) | (%) | (%) | (%) | (%) | (%) | (%) | (%) | (%) | (%) | (%) | (%) | (%) |
| Tooling Providence & C. | | | | | | | | | | | | | | | | | | | | | |
| Trading Executives/Merchandisers/ | 11 | | 6 | | | | | | | | l | 4 | } | | | | 1 | | | | 1 |
| Buyers and Purchasing Agents | (4.8) | | (8.3) | | | | | | | | | (5.3) | | | | | (12.5) | | | | |
| Dancon alf Administration (| ١., | | |] | | | | | | | | | 1 | | | | | | | | |
| Personnel/Administrative/ | 10 | | 2 | | | | 1 | | | 1 | | 6 | ĺ | İ | | | 1 | | | | |
| Management Executives | (4.4) | | (2.8) | | | | (20.0) | | | | | (8.0) | | | | | (12.5) | | | | |
| Bank Executives | 4 | | 1 | | | | 1 | | | l | | | | | | 1 | | | | | |
| Daik Executives | (1.8) | l | (1.4) | | | | (20.0) | | | 1 | | Į. | | | | 1 | | | | | |
| | (1.6) | | (1.4) | | | | (20.0) | | | | | (1.3) | | | | (7.1) | | | | 1 | |
| Customer Service Officers | 15 | | 5 | | | | 1 | | | | 1 | 8 | | 1 | | | | 1 | | | |
| | (6.6) | | (6.9) | | | | (20.0) | | | 1 | | (10.7) | 1 | (33.3) | | | | 1 | | | |
| | (0.0) | | (0.5) | | | | (20.0) | 1 | | | | (10.1) | 1 | (33.3) | | | | | | | |
| Other Executives e.g.consumer | 5 | | | | | | | | 1 | | ۱, | 3 | | | | 1 | | | 1 | | |
| council officers, project executives, | (2.2) | 1 | | | | | |] | (14.3) | | (100.0) | (4.0) | l | | | | | | | | |
| customer support officers | () | | | | | | | | (1) | 1 | (, | (, | İ | | | | | | | | |
| | | | | | | | | | | j | | | | | | | | | | | |
| Insurance, Real Estate & | 11 | 1 | | | | | | | | | | 6 | | 1 | 2 | | 1 | | | | |
| Business Services Salesmen | (4.8) | (33.3) | | | | | | | | | | (8.0) | } | (33.3) | (33.3) | | (12.5) | | | l | |
| | | | | | | | | | | 1 | | | | | |] | | 1 | 1 | | |
| Insurance Salesmen and Underwriters | 3 | 1 | | | | | | | | | | 2 | Į | 1 | | | | } | | | |
| | (1.3) | | | | | | | | | | 1 | (2.7) | Į | (33.3) | | | | 1 | 1 |] | |
| | | | | | | | | | | | | | | | | | | | | | |
| Insurance Executives | 1 | | | | | | | | | | | 1 | | 1 | | 1 | | | | | |
| | (0.4) | | | | | | | | | | | (1.3) | | l | | | | | | | |
| | | | | | | | | | | | | | ĺ | | | | | | | | |
| Real Estate Salesmen | 4 | | | | | | | , | | | | 2 | | 1 | 2 | | | | | | |
| | (1.8) | | | | | | | | | | | (2.7) | | 1 | (33.3) | | | | | | |
| | | | | | | | | | | | | | | | | | | | | | |
| Other Financial, Real Estate & Business | 3 | 1 | | | | | | | | | | 1 | | | | | 1 | | | | |
| Service Workers. e.g. auctioneers | (1.3) | (33.3) | | | | | | | | İ | | (1.3) | | ļ | | | (12.5) | | | | |
| C | 2 | | | | | | | | - | | | | ļ | ļ | | | ļ | | ļ | - | |
| Government Officials | (0.9) | | | | | | | | 1 (14.3) | | | | | | | 1 (7.1) | | | | | |
| | (0.3) | | | | | | | | (14.3) | | | | 1 | | | (7.1) | l | | | 1 | |
| Haveing Officer | , | | | | | | | | | | | | | | l | ١. | | | | | |
| Housing Officers | (0.4) | | | | | • | | | | | | | | | 1 | 1 (7.1) | | | | | |
| | (0.4) | | | | | | | | | | | | | 1 | 1 | (7.1) | | | | | |
| Othors | , | | | | | | | | | | 1 | | |] | J | | | | | | |
| Others | (0.4) | | | | | | | | (14.3) | | 1 | | | 1 | | | 1 | | | | |
| | (0.4) | | | | | | | | (14.3) | | | | | | [| |] | | | | |
| Clerical & Related Workers | 21 | | 10 | | | | | | | | | 5 | 1 | | 1 | 4 | | | | | + |
| Control of Albinion // V/AEIS | (9.2) | | (13.9) | | | | | | | l | | (6.7) | (50.0) | | (16.7) | (28.6) | 1 | | | | |
| | 17.27 | | 120.77 | | | | | | | | l | (0.7) | (50.0) | 1 | 1 10.77 | (20.0) | | | | | |
| Stenographic Secretaries & Personal | 6 | | 3 | | | | | | | | | 2 | | | 1 | | 1 | | | 1 | |
| Secretaries, Typists | (2.6) | | (4.2) | | | | | | | 1 | | (2.7) | | | (16.7) | 1 | 1 | | | l | |
| occidentes, Typises | (2.0) | 11 | [4.2] | | | | L | | L | ł | L | (2.1) | L | J | (10.7) | i | l | İ | L | l | 1 |

| | <u></u> | n a | Γ | L 2.0 | | | | T | | Τ | ı | 1 | T | r | 1 | Т | | T = = . | | | T = = |
|---|--------------|----------|--------------|----------|------|----------|----------|----------|-------------|----------|-------|----------|----------|----------|----------|---------|----------|-----------|------------|------------|-------------|
| | l | B.Sc. | ١ | B.Sc. | | Comp. | | | | | | | B.B.A. | | B.Soc. | | | B.Ed | B.Ed. | | B.Sc. |
| Occupation | Total | (Sur.) | B.A. | (C.Sc.) | C.E. | E. | E.E. | E.E.S.E. | I.E. | M.E. | LL.B. | B.Sc. | (A & F) | B.B.A | Sc. | B.S.W. | B.Econ | (Primary) | (Lang.Ed.) | B,Fin. | (Actur.Sc.) |
| | (%) | (%) | (%) | (%) | (%) | (%) | (%) | (%) | (%) | (%) | (%) | (%) | (%) | (%) | (%) | (%) | (%) | (%) | (%) | (%) | (%) |
| | | | | | | | | | | | | | | | | | | | | | |
| Electronic Computer Operators & Other | 2 | | | | | | | | | | | 1 | | | | 1 | | | | | |
| | (0.9) | | | | | | | | | | | f . | | l | İ | 1 - | | | | | |
| Calculating Machine Operators | (0.9) | | | | | | | | | | | (1.3) | | | İ | (7.1) | | | | | |
| Tax Inspectors (government), Ledger | 1 | | | | | | | | | | | | 1 | | | | | | | | |
| Clerks, Cashiers, Bank Tellers | (0.4) | | | | | | | | | | | | (50.0) | | | | | | | | |
| Civing, Cambolo, Cama 1 vinoso | (0.1) | | | | | | | | | | | | (30.0) | | | | | | | | |
| Air Transport Supervisors, Flight | 2 | | | | | | | | | | | 2 | | | | | | | | | |
| Operation Officers | (0.9) | | | | | | | | | | | (2.7) | l | | | | | | | | |
| | | | | | | | | | | | | | | | | | | | | | |
| Proof-readers, Office Machine | 10 | | 7 | | | | | | | | | | | | | 3 | | | | | |
| Operations, Stock Clerks | (4.4) | | (9.7) | | | | | | | | | | | | | (21.4) | |] | | | |
| B. L. (C W. L. | | | ļ | ļ | | | | ļi | | | | <u> </u> | | | <u> </u> | | <u> </u> | | | | |
| Sales/Service Workers | 6 | | 3 | | | | | | | | | 1 | | | 1 | | 1 | | | | |
| | (2.6) | | (4.2) | | | | | | | | | (1.3) | | 1 | (16.7) | | (12.5) | | | | |
| Shop Salespersons e.g. wholesale & | 2 | | 1 | | | | | | | | | | | | | | 1 | | | | |
| retail salesmen | (0.9) | | (1.4) | | | | | | | | | | | | | | (12.5) | | | | |
| netan salesmen | (0.5) | | (1.4) | | | | | | | | | | | | | | (12.3) | | | | |
| Air Hostesses | 4 | | 2 | | | | | | | | | 1 | | | 1 | | | | | | 1 |
| | (1.8) | | (2.8) | | | | | | | | | (1.3) | | | (16.7) | | ĺ | | | | ļ |
| | | | | | | | | | | | | | | | | | | | | | |
| Protective Service Workers | 8 | | 1 | | | | | | | | | 4 | 1 | | | | | | | 1 | 1 |
| | (3.5) | | (1.4) | | | | | | | | | (5.3) | (50.0) | | | | | | | (100.0) | (100.0) |
| | | 1 | | | | | | | | | | | | | | | | | | | |
| Policemen, Detectives | 1 | | 1 | | | | | | | | | | | | | | | | | 1 | |
| | (0.4) | | | | | | | | | | | | | | | | | | | (100.0) | |
| Fire Officers, Firemen, Ambulance Officers | 3 | 1 | | | | | | | | | | 1 | 1 | | | | | | | | 1 |
| The Officers, Phelifell, Allibulance Officers | (1.3) | | | | | | | | | | | (1.3) | (50.0) | | | | | | | | (100.0) |
| | (1.3) | | | | | | | | | | | (1.3) | (30.0) | | | | | | İ | | (100.0) |
| Other Disciplined Protective Service | 4 | | 1 | | | | | | |] | | 3 | | | | | | | 1 | | 1 |
| Workers e.g. ICAC and customs & | (1.8) | 1 | (1.4) | | | | | | | , | | (4.0) | | | | | | | | | 1 |
| excise officers | | 1 | | | | | | | | | | ` ' | | | | | | | l | | |
| Production & Related Workers | 1 | | | | | | | | | | | 1 | | | | | | | | ·········· | |
| 1 | (0.4) | 1 | | 1 | | | | | | | | (1.3) | | | | | | | ł | | |
| | | 1 | | | | 1 | | | | | | | | | | | | | İ | | |
| Production Supervisors and Foremen | 1 | 1 | | | | | | | | | | 1 | | | | | | | 1 | | |
| in all Industrial Enterprise, All sorts of | (0.4) | | 1 | | | | | | | | | (1.3) | | | | | | | | | |
| Production & Related Workers, Transport | 1 | 1 | | 1 | | | | | | | | | | | | | | | | | |
| Equipment Operators & Labourers | 1 | | | | | | | | | | | | | | | | | | | | |
| | | | | _ | | | | ļ | ļ | ļ | | | | | | | | | | | ļ |
| Occupations not elsewhere | 3 | | 3 | 1 | l | 1 | | | | | | | | } | | | | | | | |
| classified | (1.3) | | (4.2) | | |] | | | | | | | l | | | | | | | | |
| | <u> </u> | <u> </u> | <u> </u> | <u> </u> | L | <u> </u> | <u> </u> | <u> </u> | <u> </u> | | | L | L | <u> </u> | | | | | | | <u></u> |

| Occupation | Total | B.Sc. (Sur.) (%) | B.A. (%) | B.Sc. (C.Sc.) (%) | C.E. (%) | Comp. E. (%) | E.E. (%) | E.E.S.E. (%) | I.E. (%) | M.E. (%) | LL.B. | B.Sc. | B.B.A. (A & F) (%) | B.B.A. (%) | B.Soc. Sc. (%) | B.S.W. | B.Econ. | B.Ed. (Primary) (%) | B.Ed. (Lang.Ed.) (%) | B.Fin. (%) | B.Sc. (Actur.Sc.) (%) |
|---------------|--------------|------------------------|-------------|-------------------------|-------------|--------------------|-------------|-----------------|-------------|-------------|---------|-------------|--------------------------|---------------|----------------------|----------|---------|---------------------------|----------------------------|---------------|-----------------------------|
| BASE | 228 (100) | 3 (100) | 72 (100) | 1 (100) | 2 (100) | 4 (100) | 5 (100) | 2 (100) | 7 (100) | 12 (100) | 1 (100) | 75 (100) | 2 (100) | 3 (100) | 6 (100) | 14 (100) | 8 (100) | 7 (100) | 2 (100) | 1 (100) | I (100) |
| Missing Cases | 1 | | 1 | | | | | | | | | | | | | | | | | | |
| TOTAL | 229 | 3 | 73 | 1 | 2 | 4 | 5 | 2 | 7 | 12 | 1 | 75 | 2 | 3 | 6 | 14 | 8 | 7 | 2 | 1 | ı |

^{*} This table excludes M.B., B.S. & B.D.S. graduates.

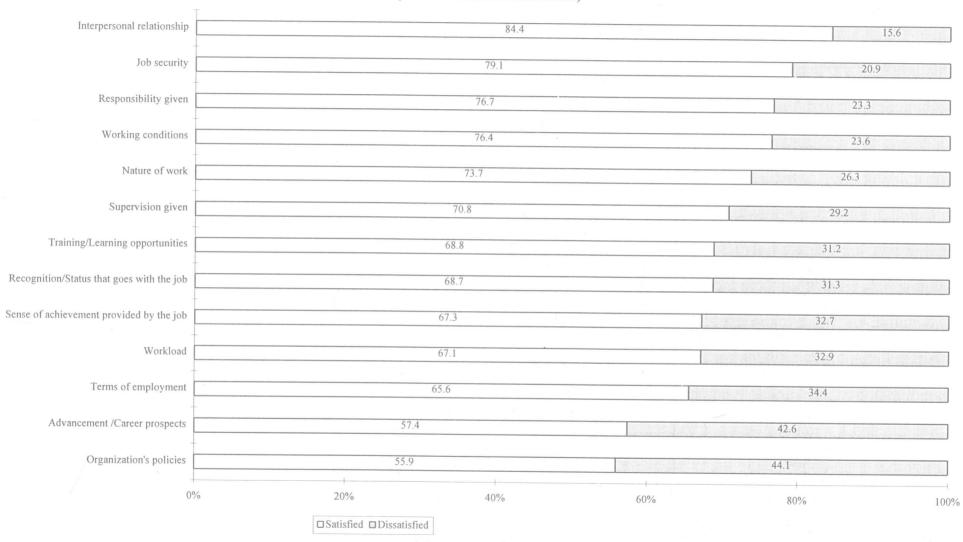
9. JOB SATISFACTION - BY CURRICULUM (1997 BACHELOR'S DEGREE)

| Curriculum | Т | OTAL | Very | Satisfied | Quite | Satisfied | No | t Quite | Ve | ry Dis- |
|--|------|----------|------|-----------|-------|-----------|-----|---------|----|---------|
| | | | | | | | Sa | tisfied | Sa | tisfied |
| B.A.(Arch.Studies) | 49 | (100.0%) | 8 | (16.3%) | 36 | (73.5%) | 5 | (10.2%) | | |
| B.Sc.(Surveying) | 45 | (100.0%) | 10 | (22.2%) | 29 | (64.4%) | 6 | (13.3%) | | |
| B.A. | 373 | (100.0%) | 40 | (10.7%) | 252 | (67.6%) | 76 | (20.4%) | 5 | (1.3%) |
| B.Sc.(Comp.Sc.) | 60 | (100.0%) | 11 | (18.3%) | 37 | (61.7%) | 9 | (15.0%) | 3 | (5.0%) |
| B.Eng Civil & Structural | 82 | (100.0%) | 14 | (17.1%) | 62 | (75.6%) | 5 | (6.1%) | 1 | (1.2%) |
| B.Eng Computer | 39 | (100.0%) | 2 | (5.1%) | 32 | (82.1%) | 5 | (12.8%) | | |
| B.Eng Electrical & Electronic | 74 | (100.0%) | 7 | (9.5%) | 48 | (64.9%) | 17 | (23.0%) | 2 | (2.7%) |
| B.Eng E.E.S.E. | 9 | (100.0%) | 1 | (11.1%) | 6 | (66.7%) | 2 | (22.2%) | | |
| B.Eng Industrial & Manufacturing Systems | 63 | (100.0%) | 8 | (12.7%) | 42 | (66.7%) | 13 | (20.6%) | | |
| B.Eng Mechanical | 76 | (100.0%) | 6 | (7.9%) | 59 | (77.6%) | 10 | (13.2%) | 1 | (1.3%) |
| LL.B. | 6 | (100.0%) | 2 | (33.3%) | 3 | (50.0%) | 1 | (16.7%) | | |
| B.Sc. | 292 | (100.0%) | 46 | (15.8%) | 192 | (65.8%) | 47 | (16.1%) | 7 | (2.4%) |
| B.B.A.(Acc. & Fin.) | 93 | (100.0%) | 16 | (17.2%) | 62 | (66.7%) | 14 | (15.1%) | 1 | (1.1%) |
| B.B.A. | 19 | (100.0%) | 3 | (15.8%) | 13 | (68.4%) | 3 | (15.8%) | | |
| B.Soc.Sc. | 95 | (100.0%) | 12 | (12.6%) | 61 | (64.2%) | 20 | (21.1%) | 2 | (2.1%) |
| B.S.W. | 61 | (100.0%) | 9 | (14.8%) | 34 | (55.7%) | 16 | (26.2%) | 2 | (3.3%) |
| B.Econ. | 107 | (100.0%) | 13 | (12.1%) | 64 | (59.8%) | 29 | (27.1%) | 1 | (0.9%) |
| B.Sc.(Sp. & Hear.) | 18 | (100.0%) | 6 | (33.3%) | 12 | (66.7%) | | | | |
| B.Ed.(Primary Ed.) | 28 | (100.0%) | 4 | (14.3%) | 15 | (53.6%) | 7 | (25.0%) | 2 | (7.1%) |
| B.Ed.(Lang. Ed.) | 27 | (100.0%) | 7 | (25.9%) | 15 | (55.6%) | 5 | (18.5%) | | |
| B.Finance | 29 | (100.0%) | 6 | (20.7%) | 17 | (58.6%) | 4 | (13.8%) | 2 | (6.9%) |
| B.Sc.(Actur. Sc.) | 17 | (100.0%) | 4 | (23.5%) | 12 | (70.6%) | | | 1 | (5.9%) |
| B.D.S. | 30 | (100.0%) | 8 | (26.7%) | 15 | (50.0%) | 6 | (20.0%) | 1 | (3.3%) |
| M.B.,B.S. | 119 | (100.0%) | 19 | (16.0%) | 64 | (53.8%) | 32 | (26.9%) | 4 | (3.4%) |
| TOTAL | 1811 | (100.0%) | 262 | (14.5%) | 1182 | (65.3%) | 332 | (18.3%) | 35 | (1.9%) |

10. JOB SATISFACTION - EVALUATION ON VARIOUS JOB FACTORS (1997 BACHELOR'S DEGREE)

| | Т | OTAL | Verv | Satisfied | 0 | uite | Not | Quite | Vers | y Dis- |
|---|------|----------|------|-----------|-----|--------|-----|-------|------|--------|
| | • | OTTE | , or | outilitie | ` | isfied | | sfied | • | isfied |
| Sense of achievement provided by the job | 1539 | (100.0%) | 184 | 12.0% | 851 | 55.3% | 443 | 28.8% | 61 | 4.0% |
| Recognition/Status that goes with the job | 1537 | (100.0%) | 182 | 11.8% | 874 | 56.9% | 420 | 27.3% | 61 | 4.0% |
| Nature of work | 1540 | (100.0%) | 224 | 14.5% | 911 | 59.2% | 354 | 23.0% | 51 | 3.3% |
| Responsibility given | 1539 | (100.0%) | 206 | 13.4% | 974 | 63.3% | 336 | 21.8% | 23 | 1.5% |
| Training/Learning opportunities | 1538 | (100.0%) | 355 | 23.1% | 703 | 45.7% | 384 | 25.0% | 96 | 6.2% |
| Advancement /Career prospects | 1529 | (100.0%) | 213 | 13.9% | 665 | 43.5% | 507 | 33.2% | 144 | 9.4% |
| Terms of employment | 1535 | (100.0%) | 210 | 13.7% | 797 | 51.9% | 432 | 28.1% | 96 | 6.3% |
| Organization's policies | 1519 | (100.0%) | 96 | 6.3% | 753 | 49.6% | 532 | 35.0% | 138 | 9.1% |
| Interpersonal relationship | 1525 | (100.0%) | 355 | 23.3% | 932 | 61.1% | 208 | 13.6% | 30 | 2.0% |
| Working conditions | 1530 | (100.0%) | 253 | 16.5% | 916 | 59.9% | 313 | 20.5% | 48 | 3.1% |
| Workload | 1528 | (100.0%) | 127 | 8.3% | 899 | 58.8% | 398 | 26.0% | 104 | 6.8% |
| Job security | 1530 | (100.0%) | 285 | 18.6% | 925 | 60.5% | 254 | 16.6% | 66 | 4.3% |
| Supervision given | 1529 | (100.0%) | 163 | 10.7% | 919 | 60.1% | 371 | 24.3% | 76 | 5.0% |

10a. JOB SATISFACTION - EVALUATION ON VARIOUS JOB FACTORS (1997 BACHELOR'S DEGREE)



11. JOB SATISFACTION - GRADUATE APPOINTMENTS VS. NON-GRADUATE APPOINTMENTS (1997 BACHELOR'S DEGREE)

| | | | | | | Gradua | te Jobs | | | | | | | | | Non-grad | ıate Jo | bs | | |
|--|------|--------|-----|--------|-----|--------|---------|--------|------|----------|-----|---------------|-----|---------|-----|----------|---------|---------|------|-----------|
| Curriculum | Г | otal | 7 | ery | Q | uite | Not | Quite | V | ery/ | 7 | Tota i | 7 | /ery | Ç | Quite | Not | t Quite | 1 | Very |
| | | | Sat | isfied | Sat | isfied | Sat | isfied | Diss | atisfied | | | Sat | tisfied | Sat | tisfied | Sat | tisfied | Diss | satisfied |
| B.A.(Arch.Studies) | 48 | 100.0% | 8 | 16.7% | 35 | 72.9% | 5 | 10.4% | | - | | | | | | | | | | ļ |
| B.Sc.(Surveying) | 42 | 100.0% | 10 | 23.8% | 26 | 61.9% | 6 | 14.3% | | | 3 | 100.0% | | | 3 | 100.0% | | | | |
| B.A. | 297 | 100.0% | 39 | 13.1% | 202 | 68.0% | 51 | 17.2% | 5 | 1.7% | 73 | 100.0% | 1 | 1.4% | 49 | 67.1% | 23 | 31.5% | | ļ |
| B.Sc.(Comp.Sc.) | 58 | 100.0% | 11 | 19.0% | 36 | 62.1% | 8 | 13.8% | 3 | 5.2% | 1 | 100.0% | | | i | 100.0% | | | | 1 |
| B.Eng Civil & Structural | 80 | 100.0% | 14 | 17.5% | 62 | 77.5% | 4 | 5.0% | | | 2 | 100.0% | | | | | 1 | 50.0% | 1 | 50.0% |
| B.Eng Computer | 34 | 100.0% | 2 | 5.9% | 28 | 82.4% | 4 | 11.8% | | | 4 | 100.0% | | | 3 | 75.0% | 1 | 25.0% | | |
| B.Eng Electrical & Electronic | 68 | 100.0% | 7 | 10.3% | 46 | 67.6% | 13 | 19.1% | 2 | 2.9% | 5 | 100.0% | | | 1 | 20.0% | 4 | 80.0% | | |
| B.Eng E.E.S.E. | 6 | 100.0% | 1 | 16.7% | 4 | 66.7% | 1 | 16.7% | | | 2 | 100.0% | | | 1 | 50.0% | 1 | 50.0% | | |
| B.Eng Industrial & Manufacturing Systems | 56 | 100.0% | 7 | 12.5% | 38 | 67.9% | 11 | 19.6% | | | 7 | 100.0% | 1 | 14.3% | 4 | 57.1% | 2 | 28.6% | | |
| B.Eng Mechanical | 63 | 100.0% | 6 | 9.5% | 50 | 79.4% | 7 | 11.1% | | | 12 | 100.0% | | | 8 | 66.7% | 3 | 25.0% | 1 | 8.3% |
| LL.B. | 4 | 100.0% | 1 | 25.0% | 2 | 50.0% | 1 | 25.0% | | | 1 | 100.0% | | | 1 | 100.0% | | | | : |
| B.Sc. | 208 | 100.0% | 33 | 15.9% | 144 | 69.2% | 25 | 12.0% | 6 | 2.9% | 73 | 100.0% | 9 | 12.3% | 41 | 56.2% | 22 | 30.1% | 1 | 1.4% |
| B.B.A.(Acc. & Fin.) | 90 | 100.0% | 16 | 17.8% | 60 | 66.7% | 14 | 15.6% | | | 2 | 100.0% | | | 1 | 50.0% | | | 1 | 50.0% |
| B.B.A. | 16 | 100.0% | 2 | 12.5% | 13 | 81.3% | 1 | 6.3% | | | 3 | 100.0% | 1 | 33.3% | | | 2 | 66.7% | | |
| B.Soc.Sc. | 89 | 100.0% | 12 | 13.5% | 59 | 66.3% | 17 | 19.1% | 1 | 1.1% | 6 | 100.0% | | | 2 | 33.3% | 3 | 50.0% | 1 | 16.7% |
| B.S.W. | 47 | 100.0% | 8 | 17.0% | 29 | 61.7% | 9 | 19.1% | 1 | 2.1% | 14 | 100.0% | 1 | 7.1% | 5 | 35.7% | 7 | 50.0% | 1 | 7.1% |
| B.Econ. | 95 | 100.0% | 13 | 13.7% | 59 | 62.1% | 22 | 23.2% | 1 | 1.1% | 8 | 100.0% | | | 3 | 37.5% | 5 | 62.5% | | |
| B.Sc.(Sp. & Hear.) | 18 | 100.0% | 6 | 33.3% | 12 | 66.7% | | | | | | | | | | | | | | |
| B.Ed.(Primary Ed.) | 21 | 100.0% | 3 | 14.3% | 12 | 57.1% | 4 | 19.0% | 2 | 9.5% | 7 | 100.0% | 1 | 14.3% | 3 | 42.9% | 3 | 42.9% | | |
| B.Ed.(Lang. Ed.) | 25 | 100.0% | 5 | 20.0% | 15 | 60.0% | 5 | 20.0% | | | 2 | 100.0% | 2 | 100.0% | | | | | | |
| B.Finance | 26 | 100.0% | 5 | 19.2% | 15 | 57.7% | 4 | 15.4% | 2 | 7.7% | 1 | 100.0% | 1 | 100.0% | | | | | | |
| B.Sc.(Actur. Sc.) | 16 | 100.0% | 4 | 25.0% | 11 | 68.8% | | | 1 | 6.3% | 1 | 100.0% | | | 1 | 100.0% | | | | |
| TOTAL | 1407 | 100.0% | 213 | 15.1% | 958 | 68.1% | 212 | 15.1% | 24 | 1.7% | 227 | 100.0% | 17 | 7.5% | 127 | 55.9% | 77 | 33.9% | 6 | 2.6% |

^{*} This table excludes M.B.,B.S. & B.D.S. graduates.

^{**} No Response = 46

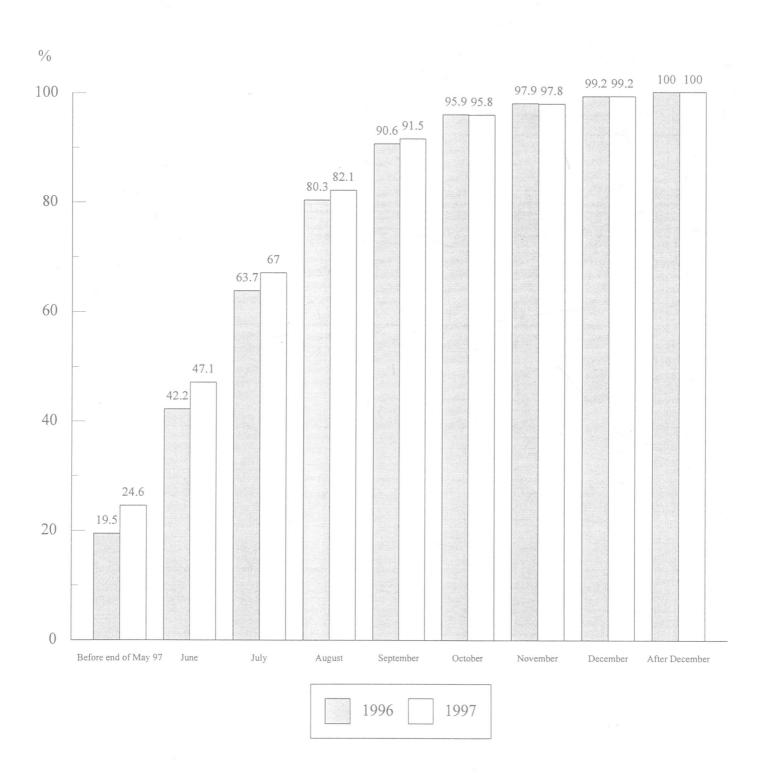
12. TIME TAKEN TO RECEIVE FIRST JOB OFFER - BY CURRICULUM (1997 BACHELOR'S DEGREE)

| | To | otal | Befor | e end | Ju | ne | Ju | ly | Au | gust | Se | ept | 0 | ct | N | ov | D | ес | Af | ter |
|--|------|-------|-------|-------|-----|------|-----|------|-----|------|-----|------|-----|------|-----|------|-----|-----|-----|------|
| Curriculum | | | of M | ay 97 | | | | | | | | | | | | | | | Dec | c-97 |
| | No. | % | No. | % | No. | % | No. | % | No. | % | No. | % | No. | % | No. | % | No. | % | No. | % |
| B.A.(Arch.Studies) | 50 | 100.0 | 3 | 6.0 | 35 | 70.0 | 10 | 20.0 | 1 | 2.0 | 1 | 2.0 | | | | | | | | |
| B.Sc.(Surveying) | 45 | 100.0 | 31 | 68.9 | 5 | 11.1 | 6 | 13.3 | 2 | 4.4 | 1 | 2.2 | | | | | | | | |
| B.A. | 370 | 100.0 | 63 | 17.0 | 93 | 25.1 | 92 | 24.9 | 58 | 15.7 | 33 | 8.9 | 11 | 3.0 | 9 | 2.4 | 8 | 2.2 | 3 | 0.8 |
| B.Sc.(Comp.Sc.) | 60 | 100.0 | 22 | 36.7 | 23 | 38.3 | 8 | 13.3 | 3 | 5.0 | 2 | 3.3 | 2 | 3.3 | | | | | | |
| B.Eng Civil & Structural | 82 | 100.0 | 22 | 26.8 | 30 | 36.6 | 16 | 19.5 | 10 | 12.2 | | | 4 | 4.9 | | | | | | |
| B.Eng Computer | 40 | 100.0 | 13 | 32.5 | 12 | 30.0 | 7 | 17.5 | 4 | 10.0 | 2 | 5.0 | 1 | 2.5 | 1 | 2.5 | | | | i 1 |
| B.Eng Electrical & Electronic | 73 | 100.0 | 27 | 37.0 | 11 | 15.1 | 11 | 15.1 | 14 | 19.2 | 8 | 11.0 | 2 | 2.7 | | | | | | |
| B.Eng E.E.S.E. | 9 | 100.0 | 1 | 11.1 | 5 | 55.6 | | | 1 | 11.1 | 1 | 11.1 | 1 | 11.1 | | | | | | |
| B.Eng Industrial & Manufacturing Systems | 63 | 100.0 | 8 | 12.7 | 16 | 25.4 | 12 | 19.0 | 15 | 23.8 | 4 | 6.3 | 3 | 4.8 | 1 | 1.6 | 2 | 3.2 | 2 | 3.2 |
| B.Eng Mechanical | 77 | 100.0 | 14 | 18.2 | 8 | 10.4 | 28 | 36.4 | 12 | 15.6 | 7 | 9.1 | 5 | 6.5 | 3 | 3.9 | | | | |
| LL.B. | 6 | 100.0 | 1 | 16.7 | 1 | 16.7 | | | | | 3 | 50.0 | | | 1 | 16.7 | | | | |
| B.Sc. | 297 | 100.0 | 34 | 11.4 | 52 | 17.5 | 71 | 23.9 | 59 | 19.9 | 42 | 14.1 | 23 | 7.7 | 9 | 3.0 | 5 | 1.7 | 2 | 0.7 |
| B.B.A.(Acc. & Fin.) | 92 | 100.0 | 77 | 83.7 | 3 | 3.3 | 1 | 1.1 | 3 | 3.3 | 5 | 5.4 | 2 | 2.2 | | | | | 1 | 1.1 |
| B.B.A. | 19 | 100.0 | 12 | 63.2 | 2 | 10.5 | 2 | 10.5 | 2 | 10.5 | 1 | 5.3 | | | | | | | | . |
| B.Soc.Sc. | 93 | 100.0 | 13 | 14.0 | 16 | 17.2 | 18 | 19.4 | 26 | 28.0 | 8 | 8.6 | 3 | 3.2 | 5 | 5.4 | 2 | 2.2 | 2 | 2.2 |
| B.S.W. | 61 | 100.0 | 3 | 4.9 | 6 | 9.8 | 9 | 14.8 | 7 | 11.5 | 19 | 31.1 | 11 | 18.0 | 3 | 4.9 | 3 | 4.9 | | |
| B.Econ. | 108 | 100.0 | 33 | 30.6 | 20 | 18.5 | 21 | 19.4 | 20 | 18.5 | 8 | 7.4 | 3 | 2.8 | 2 | 1.9 | 1 | 0.9 | | |
| B.Sc.(Sp. & Hear.) | 18 | 100.0 | 6 | 33.3 | 7 | 38.9 | 2 | 11.1 | 2 | 11.1 | | | | | | | 1 | 5.6 | 1 |] |
| B.Ed.(Primary Ed.) | 28 | 100.0 | 5 | 17.9 | 7 | 25.0 | 5 | 17.9 | 3 | 10.7 | 8 | 28.6 | | | | | | | | |
| B.Ed.(Lang. Ed.) | 27 | 100.0 | 7 | 25.9 | 12 | 44.4 | 4 | 14.8 | 3 | 11.1 | 1 | 3.7 | | | | | | | | |
| B.Finance | 30 | 100.0 | 8 | 26.7 | 6 | 20.0 | 7 | 23.3 | 5 | 16.7 | 2 | 6.7 | 1 | 3.3 | | | 1 | 3.3 | ļ | |
| B.Sc.(Actur. Sc.) | 17 | 100.0 | 7 | 41.2 | 5 | 29,4 | 1 | 5.9 | 2 | 11.8 | 1 | 5.9 | | | | | 1 | 5.9 | | |
| TOTAL | 1665 | 100.0 | 410 | 24.6 | 375 | 22.5 | 331 | 19.9 | 252 | 15.1 | 157 | 9.4 | 72 | 4.3 | 34 | 2.0 | 24 | 1.4 | 10 | 0.6 |

^{*} This table excludes M.B.,B.S. & B.D.S. graduates.

^{**} No Response = 15

12a. TIME TAKEN TO RECEIVE FIRST JOB OFFER



^{*} This chart excludes M.B., B.S. and B.D.S. graduates

13. NUMBER OF JOB OFFERS OBTAINED (1997 BACHELOR'S DEGREE)

| | | | Average | | | | | | | | | | | | | | | Eig | ht or |
|--|------|-------|-----------|-----|------|-----|------|-----|------|-----|------|-----|------|-----|-----|-----|-----|-----|-------|
| Curriculum | To | otal | job offer | (| ne | Tv | vo | T | hree | Fo | ur | F | ive | S | ix | Se | ven | m | ore |
| | No. | % | No. | No. | % | No. | % | No. | % | No. | % | No. | % | No. | % | No. | % | No. | % |
| B.A.(Arch.Studies) | 50 | 100.0 | 2.34 | 18 | 36.0 | 15 | 30.0 | 10 | 20.0 | 2 | 4.0 | 3 | 6.0 | | | | | 2 | 4.0 |
| B.Sc.(Surveying) | 45 | 100.0 | 2.73 | 13 | 28.9 | 10 | 22.2 | 10 | 22.2 | 4 | 8.9 | 5 | 11.1 | 2 | 4.4 | 1 | 2.2 | | |
| B.A. | 375 | 100.0 | 2.40 | 133 | 35.5 | 102 | 27.2 | 71 | 18.9 | 36 | 9.6 | 16 | 4.3 | 4 | 1.1 | 3 | 0.8 | 10 | 2.7 |
| B.Sc.(Comp.Sc.) | 60 | 100.0 | 2.27 | 19 | 31.7 | 25 | 41.7 | 6 | 10.0 | 4 | 6.7 | 3 | 5.0 | 3 | 5.0 | } | | | |
| B.Eng Civil & Structural | 82 | 100.0 | 2.44 | 26 | 31.7 | 17 | 20.7 | 24 | 29.3 | 12 | 14.6 | 1 | 1.2 | | | 1 | 1.2 | 1 | 1.2 |
| B.Eng Computer | 40 | 100.0 | 2.33 | 10 | 25.0 | 13 | 32.5 | 12 | 30.0 | 4 | 10.0 | 1 | 2.5 | | | | | | |
| B.Eng Electrical & Electronic | 76 | 100.0 | 2.36 | 29 | 38.2 | 15 | 19.7 | 18 | 23.7 | 7 | 9.2 | 5 | 6.6 | 1 | 1.3 | 1 | 1.3 | | |
| B.Eng E.E.S.E. | 9 | 100.0 | 2.67 | 3 | 33.3 | 1 | 11.1 | 2 | 22.2 | 2 | 22.2 | 1 | 11.1 | | | | | | |
| B.Eng Industrial & Manufacturing Systems | 64 | 100.0 | 2.17 | 25 | 39.1 | 18 | 28.1 | 13 | 20.3 | 4 | 6.3 | 2 | 3.1 | 1 | 1.6 | 1 | 1.6 | | |
| B.Eng Mechanical | 77 | 100.0 | 2.42 | 28 | 36.4 | 21 | 27.3 | 14 | 18.2 | 4 | 5.2 | 6 | 7.8 | 2 | 2.6 | | | 2 | 2.6 |
| LL.B. | 6 | 100.0 | 2.00 | 3 | 50.0 | 1 | 16.7 | 1 | 16.7 | 1 | 16.7 | | | | | | | | |
| B.Sc. | 298 | 100.0 | 2.27 | 110 | 36.9 | 83 | 27.9 | 59 | 19.8 | 24 | 8.1 | 12 | 4.0 | 5 | 1.7 | 2 | 0.7 | 3 | 1.0 |
| B.B.A.(Acc. & Fin.) | 93 | 100.0 | 3.08 | 23 | 24.7 | 22 | 23.7 | 19 | 20.4 | 10 | 10.8 | 5 | 5.4 | 4 | 4.3 | 7 | 7.5 | 3 | 3.2 |
| B.B.A. | 19 | 100.0 | 2.42 | 8 | 42.1 | 3 | 15.8 | 4 | 21.1 | 3 | 15.8 | | | | | | | 1 | 5.3 |
| B.Soc.Sc. | 97 | 100.0 | 2.33 | 30 | 30.9 | 25 | 25.8 | 29 | 29.9 | 7 | 72 | 5 | 5.2 | 1 | 1.0 | | | | i |
| B.S.W. | 61 | 100.0 | 1.77 | 34 | 55.7 | 20 | 32.8 | 1 | 1.6 | 2 | 3.3 | 3 | 4.9 | | | | | 1 | 1.6 |
| B.Econ. | 108 | 100.0 | 2.70 | 30 | 27.8 | 35 | 32.4 | 14 | 13.0 | 13 | 12.0 | 8 | 7.4 | 2 | 1.9 | 2 | 1.9 | 4 | 3.7 |
| B.Sc.(Sp. & Hear.) | 18 | 100.0 | 1.78 | 9 | 50.0 | 6 | 33.3 | 2 | 11.1 | | | 1 | 5.6 | | | | | | |
| B.Ed.(Primary Ed.) | 28 | 100.0 | 1.93 | 17 | 60.7 | 3 | 10.7 | 5 | 17.9 | 1 | 3.6 | 1 | 3.6 | | | 1 | 3.6 | | |
| B.Ed.(Lang. Ed.) | 27 | 100.0 | 2.19 | 13 | 48.1 | 5 | 18.5 | 5 | 18.5 | 1 | 3.7 | 1 | 3.7 | 2 | 7.4 | | | | İ |
| B.Finance | 30 | 100.0 | 2.57 | 9 | 30.0 | 7 | 23.3 | 6 | 20.0 | 5 | 16.7 | 2 | 6.7 | 1 | 3.3 | | | | |
| B.Sc.(Actur. Sc.) | 17 | 100.0 | 2.00 | 9 | 52.9 | 3 | 17.6 | 3 | 17.6 | 1 | 5.9 | | | 1 | 5.9 | | | | İ |
| TOTAL | 1680 | 100.0 | 2.38 | 599 | 35.7 | 450 | 26.8 | 328 | 19.5 | 147 | 8.8 | 81 | 4.8 | 29 | 1.7 | 19 | 1.1 | 27 | 1.6 |

^{*} This table excludes M.B.,B.S. & B.D.S. graduates.

14. JOB LEAD SORUCE (FIRST JOB) (1997 BACHELOR'S DEGREE)

| | Т | otal | CE | PC | News | papers | Fac | culty | Frie | nds/ | Emplo | yment | Prev | ious | Dir | ect | Otl | hers |
|--|------|-------|-----|------|------|--------|-----|-------|------|-------|-------|-------|------|-------|-------|--------|-----|------|
| Curriculum | | | | • | | | S | taff | Rela | tives | Age | ency | Emp | loyer | Appli | cation | | |
| | | | | | | | | | | | | | | | to | co. | | |
| | No. | % | No. | % | No. | % | No. | % | No. | % | No. | % | No. | % | No. | % | No. | % |
| B.A.(Arch.Studies) | 50 | 100.0 | 1 | 2.0 | | | 1 | 2.0 | 7 | 14.0 | | | | | 39 | 78.0 | 2 | 4.0 |
| B.Sc.(Surveying) | 45 | 100.0 | 20 | 44.4 | 6 | 13.3 | 9 | 20.0 | 1 | 2.2 | | | | | 8 | 17.8 | 1 | 2.2 |
| B.A. | 373 | 100.0 | 72 | 19.3 | 187 | 50.1 | 5 | 1.3 | 42 | 11.3 | 33 | 8.8 | 8 | 2.1 | 16 | 4.3 | 10 | 2.7 |
| B.Sc.(Comp.Sc.) | 60 | 100.0 | 42 | 70.0 | 9 | 15.0 | | | 3 | 5.0 | | | 2 | 3.3 | 1 | 1.7 | 3 | 5.0 |
| B.Eng Civil & Structural | 82 | 100.0 | 58 | 70.7 | 9 | 11.0 | 1 | 1.2 | 5 | 6.1 | | | 1 | 1.2 | 4 | 4.9 | 4 | 4.9 |
| B.Eng Computer | 39 | 100.0 | 28 | 71.8 | 4 | 10.3 | 1 | 2.6 | 2 | 5.1 | 1 | 2.6 | | | 1 | 2.6 | 2 | 5.1 |
| B.Eng Electrical & Electronic | 73 | 100.0 | 43 | 58.9 | 15 | 20.5 | 2 | 2.7 | 5 | 6.8 | 4 | 5.5 | 1 | 1.4 | 1 | 1.4 | 2 | 2.7 |
| B.Eng E.E.S.E. | 9 | 100.0 | 8 | 88.9 | | | | | 1 | 11.1 | | | | | | | | |
| B.Eng Industrial & Manufacturing Systems | 63 | 100.0 | 27 | 42.9 | 25 | 39.7 | 2 | 3.2 | 6 | 9.5 | | | 1 | 1.6 | 1 | 1.6 | 1 | 1.6 |
| B.Eng Mechanical | 76 | 100.0 | 33 | 43.4 | 30 | 39.5 | | | 8 | 10.5 | 1 | 1.3 | 2 | 2.6 | | | 2 | 2.6 |
| LL.B. | 6 | 100.0 | | | 4 | 66.7 | | | | | | | | | | | 2 | 33.3 |
| B.Sc. | 291 | 100.0 | 49 | 16.8 | 151 | 51.9 | 11 | 3.8 | 40 | 13.7 | 8 | 2.7 | 9 | 3.1 | 13 | 4.5 | 10 | 3.4 |
| B.B.A.(Acc. & Fin.) | 93 | 100.0 | 81 | 87.1 | 3 | 3.2 | | | 3 | 3.2 | 1 | 1.1 | 1 | 1.1 | 2 | 2.2 | 2 | 2.2 |
| B.B.A. | 19 | 100.0 | 14 | 73.7 | 2 | 10.5 | | | 1 | 5.3 | | | | | 1 | 5.3 | 1 | 5.3 |
| B.Soc.Sc. | 96 | 100.0 | 43 | 44.8 | 42 | 43.8 | | | 4 | 4.2 | | | 1 | 1.0 | 3 | 3.1 | 3 | 3.1 |
| B.S.W. | 61 | 100.0 | 2 | 3.3 | 35 | 57.4 | 5 | 8.2 | 12 | 19.7 | 6 | 9.8 | 1 | 1.6 | | | | |
| B.Econ. | 107 | 100.0 | 59 | 55.1 | 37 | 34.6 | 1 | 0.9 | 4 | 3.7 | 3 | 2.8 | 2 | 1.9 | 1 | 0.9 | | |
| B.Sc.(Sp. & Hear.) | 18 | 100.0 | 2 | 11.1 | 13 | 72.2 | 2 | 11.1 | | | | | | | | | 1 | 5.6 |
| B.Ed.(Primary Ed.) | 28 | 100.0 | | | 14 | 50.0 | 1 | 3.6 | 1 | 3.6 | | | 1 | 3.6 | 7 | 25.0 | 4 | 14.3 |
| B.Ed.(Lang. Ed.) | 27 | 100.0 | 1 | 3.7 | 19 | 70.4 | 1 | 3.7 | 2 | 7.4 | | | | | 4 | 14.8 | | |
| B.Finance | 29 | 100.0 | 14 | 48.3 | 11 | 37.9 | | | 1 | 3.4 | | | | | 2 | 6.9 | 1 | 3.4 |
| B.Sc.(Actur. Sc.) | 16 | 100.0 | | | 1 | 6.3 | 5 | 31.3 | 1 | 6.3 | | | 1 | 6.3 | 8 | 50.0 | | |
| TOTAL | 1661 | 100.0 | 597 | 35.9 | 617 | 37.1 | 47 | 2.8 | 149 | 9.0 | 57 | 3.4 | 31 | 1.9 | 112 | 6.7 | 51 | 3 1 |

^{*} This table excludes M.B.,B.S. & B.D.S. graduates.

^{**} No Response = 19

15. SUCCESS IN GETTING JOB OFFERS FROM CEPC ADVERTISEMENTS (1997 BACHELOR'S DEGREE)

| | TO | ΓAL | Y | es | Ŋ | lo | Didn't a | ipply to |
|--|------|-------|-----|-------|-----|------|-----------|-----------|
| Curriculum | | | | | | | notices a | dvertised |
| | | | | | | | at the | CEPC |
| | No. | % | No. | % | No. | % | No. | % |
| B.A.(Arch.Studies) | 50 | 100.0 | 2 | 4.0 | 18 | 36.0 | 30 | 60.0 |
| B.Sc.(Surveying) | 45 | 100.0 | 25 | 55.6 | 16 | 35.6 | 4 | 8.9 |
| B.A. | 371 | 100.0 | 118 | 31.8 | 197 | 53.1 | 56 | 15.1 |
| B.Sc.(Comp.Sc.) | 60 | 100.0 | 46 | 76.7 | 10 | 16.7 | 4 | 6.7 |
| B.Eng Civil & Structural | 82 | 100.0 | 68 | 82.9 | 11 | 13.4 | 3 | 3.7 |
| B.Eng Computer | 38 | 100.0 | 32 | 84.2 | 5 | 13.2 | 1 | 2.6 |
| B.Eng Electrical & Electronic | 73 | 100.0 | 52 | 71.2 | 17 | 23.3 | 4 | 5.5 |
| B.Eng E.E.S.E. | 9 | 100.0 | 9 | 100.0 | | | | |
| B.Eng Industrial & Manufacturing Systems | 63 | 100.0 | 35 | 55.6 | 21 | 33.3 | 7 | 11.1 |
| B.Eng Mechanical | 75 | 100.0 | 42 | 56.0 | 29 | 38.7 | 4 | 5.3 |
| LL.B. | 6 | 100.0 | | | 2 | 33.3 | 4 | 66.7 |
| B.Sc. | 289 | 100.0 | 72 | 24.9 | 161 | 55.7 | 56 | 19.4 |
| B.B.A.(Acc. & Fin.) | 93 | 100.0 | 85 | 91.4 | 7 | 7.5 | 1 | 1.1 |
| B.B.A. | 19 | 100.0 | 15 | 78.9 | 3 | 15.8 | 1 | 5.3 |
| B.Soc.Sc. | 96 | 100.0 | 60 | 62.5 | 32 | 33.3 | 4 | 4.2 |
| B.S.W. | 61 | 100.0 | 4 | 6.6 | 31 | 50.8 | 26 | 42.6 |
| B.Econ. | 103 | 100.0 | 73 | 70.9 | 28 | 27.2 | 2 | 1.9 |
| B.Sc.(Sp. & Hear.) | 18 | 100.0 | 2 | 11.1 | | | 16 | 88.9 |
| B.Ed.(Primary Ed.) | 26 | 100.0 | 1 | 3.8 | 12 | 46.2 | 13 | 50.0 |
| B.Ed.(Lang. Ed.) | 26 | 100.0 | 4 | 15.4 | 20 | 76.9 | 2 | 7.7 |
| B.Finance | 29 | 100.0 | 16 | 55.2 | 12 | 41.4 | 1 | 3.4 |
| B.Sc.(Actur. Sc.) | 17 | 100.0 | | | 7 | 41.2 | 10 | 58.8 |
| TOTAL | 1649 | 100.0 | 761 | 46.1 | 639 | 38.8 | 249 | 15.1 |

^{*} This table excludes M.B.,B.S. & B.D.S. graduates.

^{**} No Response = 31

16. NUMBER OF FULL-TIME JOBS HELD (1997 BACHELOR'S DEGREE)

| Curriculum | To | otal | 0 | ne | T [,] | wo | Th | ree | Fo | our | Fi | ve | S | ix | Sev | ven |
|--|------|-------|------------|-------|----------------|------|-----|------|-----|-----|-----|-----|-----|-----|-----|-----|
| | No. | % | No. | % | No. | % | No. | % | No. | % | No. | % | No. | % | No. | % |
| B.A.(Arch.Studies) | 50 | 100.0 | 44 | 88.0 | 6 | 12.0 | | | | | | | | | | |
| B.Sc.(Surveying) | 44 | 100.0 | 25 | 56.8 | 13 | 29.5 | 5 | 11.4 | 1 | 2.3 | | | | | | ĺ |
| B.A. | 368 | 100.0 | 249 | 67.7 | 95 | 25.8 | 23 | 6.3 | | | 1 | 0.3 | | | | |
| B.Sc.(Comp.Sc.) | 59 | 100.0 | 43 | 72.9 | 14 | 23.7 | 2 | 3.4 | | | | | 1 | | | į |
| B.Eng Civil & Structural | 81 | 100.0 | 65 | 80.2 | 12 | 14.8 | 4 | 4.9 | | | | | | | | ĺ |
| B.Eng Computer | 39 | 100.0 | 27 | 69.2 | 12 | 30.8 | | | | | | | | | | l |
| B.Eng Electrical & Electronic | 75 | 100.0 | 53 | 70.7 | 18 | 24.0 | 3 | 4.0 | 1 | 1.3 | | | } | | | |
| B.Eng E.E.S.E. | 9 | 100.0 | 7 | 77.8 | 2 | 22.2 | | | | | | | | | | İ |
| B.Eng Industrial & Manufacturing Systems | 62 | 100.0 | 45 | 72.6 | 12 | 19.4 | 4 | 6.5 | 1 | 1.6 | | 1 | | | | İ |
| B.Eng Mechanical | 76 | 100.0 | 48 | 63.2 | 25 | 32.9 | 3 | 3.9 | | | | | | | | ł |
| LL.B. | 6 | 100.0 | 6 | 100.0 | | | | | | | | | | | | ĺ |
| B.Sc. | 285 | 100.0 | 193 | 67.7 | 64 | 22.5 | 19 | 6.7 | 2 | 0.7 | 2 | 0.7 | 4 | 1.4 | 1 | 0.4 |
| B.B.A.(Acc. & Fin.) | 93 | 100.0 | 7 9 | 84.9 | 9 | 9.7 | 3 | 3.2 | | | | | 2 | 2.2 | | |
| B.B.A. | 19 | 100.0 | 16 | 84.2 | 2 | 10.5 | | | 1 | 5.3 | | | | | | |
| B.Soc.Sc. | 96 | 100.0 | 66 | 68.8 | 20 | 20.8 | 9 | 9.4 | | | 1 | 1.0 | | | | |
| B.S.W. | 60 | 100.0 | 42 | 70.0 | 12 | 20.0 | 6 | 10.0 | | | | | | | | l |
| B.Econ. | 104 | 100.0 | 63 | 60.6 | 35 | 33.7 | 5 | 4.8 | 1 | 1.0 | | | | | | ĺ |
| B.Sc.(Sp. & Hear.) | 18 | 100.0 | 17 | 94.4 | 1 | 5.6 | | | | | | | | | | |
| B.Ed.(Primary Ed.) | 28 | 100.0 | 24 | 85.7 | 3 | 10.7 | 1 | 3.6 | * | | | | | | | |
| B.Ed.(Lang. Ed.) | 27 | 100.0 | 25 | 92.6 | 1 | 3.7 | 1 | 3.7 | | | | | | | | |
| B.Finance | 28 | 100.0 | 17 | 60.7 | 9 | 32.1 | 2 | 7.1 | | | | | | | | |
| B.Sc.(Actur. Sc.) | 16 | 100.0 | 15 | 93.8 | I | 6.3 | | | | | | | | | | |
| TOTAL | 1643 | 100.0 | 1169 | 71.2 | 366 | 22.3 | 90 | 5.5 | 7 | 0.4 | 4 | 0.2 | 6 | 0.4 | 1 | 0.1 |

^{*} This table excludes M.B.,B.S. & B.D.S. graduates.

^{**} No Response = 37

17. CHIEF REASONS FOR CHANGING EMPLOYER (1997 BACHELOR'S DEGREE)

| | TOTAL | % |
|---|-------|--------|
| More attractive terms and conditions of employment (e.g. salary, fringe benefit etc.) | 165 | 48.2% |
| Better advancement/career prospects | 165 | 48.2% |
| Better training/learning opportunities | 135 | 39.5% |
| More intrinsically worthwhile/interesting/challenging work nature | 126 | 36.8% |
| More room for achievement | 87 | 25.4% |
| Better working conditions | 64 | 18.7% |
| More Recognition for job done | 54 | 15.8% |
| Greater job security | 49 | 14.3% |
| The new job being more related to my field of study | 46 | 13.5% |
| More responsibilities | 31 | 9.1% |
| Others | 31 | 9.1% |
| TOTAL | 342 | 100.0% |

^{*} This table excludes M.B., B.S. and B.D.S. graduates

18. USUAL PLACE OF WORK BY EMPLOYMENT SECTOR (1997 BACHELOR'S DEGREE)

| | Usual place of work | | | | | | | | | | |
|---------------------------------------|---------------------|-------|------|-------|-----|-----|------|-------|-----|------|--|
| Employment Sector | Тс | tal | H. | K. | PF | RC | Sing | apore | Oth | ners | |
| | No. | % | No. | % | No. | % | No. | % | No. | % | |
| Civil Service | 147 | 100.0 | 147 | 100.0 | | | | | | | |
| Education | 216 | 100.0 | 215 | 99.5 | 1 | 0.5 | | | | | |
| Community, Social & Personal Services | 66 | 100.0 | 65 | 98.5 | 1 | 1.5 | | | | | |
| Commerce & Industry | 1205 | 100.0 | 1185 | 98.3 | 13 | 1.1 | 3 | 0.2 | 4 | 0.3 | |
| TOTAL | 1634 | 100.0 | 1612 | 98.7 | 15 | 0.9 | 3 | 0.2 | 4 | 0.2 | |

^{*} This table excludes M.B.,B.S. & B.D.S. graduates

^{**} No Response = 46

19. WORK INVOLVING FREQUENT TRIPS OUTSIDE HONG KONG (1997 BACHELOR'S DEGREE)

| | | | Work | involvin | g frequent | trips outs | ide Hong | Kong | |
|---------------------------------------|-------|------|------|----------|------------|------------|----------|------|------|
| Employment Sector | Total | N | lo . | | | Y | es | | |
| | | | | Sub- | -total | PI | RC | Ot | ners |
| | | No. | % | No. | % | No. | % | No. | % |
| Civil Service | 152 | 149 | 98.0 | 3 | 100.0 | 2 | 66.7 | 1 | 33.3 |
| Education | 218 | 214 | 98.2 | 4 | 100.0 | 2 | 50.0 | 2 | 50.0 |
| Community, Social & Personal Services | 67 | 66 | 98.5 | 1 | 100.0 | 1 | 100.0 | | |
| Commerce & Industry | 1202 | 1046 | 87.0 | 156 | 100.0 | 114 | 73.1 | 42 | 26.9 |
| TOTAL | 1639 | 1475 | 90.0 | 164 | 100.0 | 119 | 72.6 | 45 | 27.4 |

^{*} This table excludes M.B.,B.S. & B.D.S. graduates

^{**} No Response = 41

20. RELEVANCE OF STUDY TO WORK (1997 BACHELOR'S DEGREE)

| Curriculum | TO | ΓAL | Closely | Related | Partially | Related | Not R | elated |
|--|------|-------|---------|---------|-----------|---------|-------|--------|
| | No. | % | No. | % | No. | % | No. | % |
| B.A.(Arch.Studies) | 50 | 100.0 | 28 | 56.0 | 21 | 42.0 | 1 | 2.0 |
| B.Sc.(Surveying) | 45 | 100.0 | 26 | 57.8 | 17 | 37.8 | 2 | 4.4 |
| B.A. | 373 | 100.0 | 80 | 21.4 | 171 | 45.8 | 122 | 32.7 |
| B.Sc.(Comp.Sc.) | 59 | 100.0 | 26 | 44.1 | 32 | 54.2 | 1 | 1.7 |
| B.Eng Civil & Structural | 82 | 100.0 | 60 | 73.2 | 19 | 23.2 | 3 | 3.7 |
| B.Eng Computer | 39 | 100.0 | 15 | 38.5 | 23 | 59.0 | 1 | 2.6 |
| B.Eng Electrical & Electronic | 75 | 100.0 | 18 | 24.0 | 44 | 58.7 | 13 | 17.3 |
| B.Eng E.E.S.E. | 8 | 100.0 | 3 | 37.5 | 5 | 62.5 | | |
| B.Eng Industrial & Manufacturing Systems | 63 | 100.0 | 7 | 11.1 | 43 | 68.3 | 13 | 20.6 |
| B.Eng Mechanical | 76 | 100.0 | 11 | 14.5 | 56 | 73.7 | 9 | 11.8 |
| LL.B. | 6 | 100.0 | | | 5 | 83.3 | 1 | 16.7 |
| B.Sc. | 286 | 100.0 | 49 | 17.1 | 101 | 35.3 | 136 | 47.6 |
| B.B.A.(Acc. & Fin.) | 93 | 100.0 | 42 | 45.2 | 42 | 45.2 | 9 | 9.7 |
| B.B.A. | 19 | 100.0 | 3 | 15.8 | 12 | 63.2 | 4 | 21.1 |
| B.Soc.Sc. | 96 | 100.0 | 7 | 7.3 | 52 | 54.2 | 37 | 38.5 |
| B.S.W. | 61 | 100.0 | 29 | 47.5 | 17 | 27.9 | 15 | 24.6 |
| B.Econ. | 104 | 100.0 | 11 | 10.6 | 68 | 65.4 | 25 | 24.0 |
| B.Sc.(Sp. & Hear.) | 18 | 100.0 | 17 | 94.4 | | | 1 | 5.6 |
| B.Ed.(Primary Ed.) | 28 | 100.0 | 17 | 60.7 | 9 | 32.1 | 2 | 7.1 |
| B.Ed.(Lang. Ed.) | 27 | 100.0 | 20 | 74.1 | 7 | 25.9 | | |
| B.Finance | 27 | 100.0 | 6 | 22.2 | 13 | 48.1 | 8 | 29.6 |
| B.Sc.(Actur. Sc.) | 16 | 100.0 | 13 | 81.3 | 3 | 18.8 | | |
| TOTAL | 1651 | 100.0 | 488 | 29.6 | 760 | 46.0 | 403 | 24.4 |

^{*} This table excludes M.B.,B.S. & B.D.S. graduates.

^{**} No Response = 29

21. FURTHER STUDIES - TYPE OF COURSE (1997 BACHELOR'S DEGREE)

| | To | tal | Ph | .D. | M.I | hil. | Ma | ster | Postgr | audate | Adv | .Dip/ | Otl | iers |
|--|-------|--------|-----|------|-----|-------|--------|--------|--------|--------|-----|-------|-----|------|
| Curriculum | Respo | ndents | | | | | (Cours | ework) | Certi | ficate | Dip | loma | | |
| | No. | % | No. | % | No. | % | No. | % | No. | % | No. | % | No. | % |
| B.A.(Arch.Studies) | 6 | 100.0 | | | | | 6 | 100.0 | | | | | | |
| B.A. | 49 | 100.0 | | | 26 | 53.1 | 10 | 20.4 | 8 | 16.3 | | | 5 | 10.2 |
| B.Sc.(Comp.Sc.) | 3 | 100.0 | | | 3 | 100.0 | | | | | | | | |
| B.Eng Civil & Structural | 2 | 100.0 | | | 2 | 100.0 | | | | | | | | |
| B.Eng Computer | 15 | 100.0 | | | 14 | 93.3 | 1 | 6.7 | | | | | | |
| B.Eng Electrical & Electronic | 9 | 100.0 | 1 | 11.1 | 6 | 66.7 | 2 | 22.2 | | | | ı | | |
| B.Eng E.E.S.E. | 4 | 100.0 | | | 4 | 100.0 | | | | | | | | |
| B.Eng Industrial & Manufacturing Systems | 2 | 100.0 | | | 2 | 100.0 | | | | | | | | |
| B.Eng Mechanical | 8 | 100.0 | | | 7 | 87.5 | 1 | 12.5 | | | | | | |
| LL.B. | 110 | 100.0 | | | | | 3 | 2.7 | 105 | 95.5 | | | 2 | 1.8 |
| B.Sc. | 58 | 100.0 | 1 | 1.7 | 39 | 67.2 | 10 | 17.2 | 5 | 8.6 | 1 | 1.7 | 2 | 3.4 |
| B.B.A.(Acc. & Fin.) | 1 | 100.0 | | | | | 1 | 100.0 | | | | | | |
| B.Soc.Sc. | 18 | 100.0 | | | 13 | 72.2 | 2 | 11.1 | 3 | 16.7 | | | | |
| B.S.W. | 1 | 100.0 | | | | | 1 | 100.0 | | | | | | |
| B.Econ. | 6 | 100.0 | | | | | 6 | 100.0 | | | | | | |
| B.Finance | 2 | 100.0 | | | | | 2 | 100.0 | | | | | | |
| TOTAL | 294 | 100.0 | 2 | 0.7 | 116 | 39.5 | 45 | 15.3 | 121 | 41.2 | 1 | 0.3 | 9 | 3.1 |

^{*} This table excludes M.B.,B.S. & B.D.S. graduates.

^{**} No Response = 45

22. PLACE OF FURTHER STUDIES (1997 BACHELOR'S DEGREE)

| Curriculum | To | otal | H | K. | U. | K. | U.S | S.A. | Car | nada | Aust | ralia | Jap | oan | Gern | nany |
|--|-----|-------|-----|-------|-----|------|-----|------|-----|------|------|-------|-----|-----|------|------|
| | No. | % | No. | % | No. | % | No. | % | No. | % | No. | % | No. | % | No. | % |
| B.A.(Arch.Studies) | 6 | 100.0 | 6 | 100.0 | | | | | | | | | | | | |
| B.A. | 55 | 100.0 | 42 | 76.4 | 6 | 10.9 | 1 | 1.8 | 1 | 1.8 | | | 5 | 9.1 | | |
| B.Sc.(Comp.Sc.) | 3 | 100.0 | 3 | 100.0 | | | | | | | | | | | | |
| B.Eng Civil & Structural | 2 | 100.0 | 2 | 100.0 | | | | | | | | | | | | |
| B.Eng Computer | 15 | 100.0 | 15 | 100.0 | | | | | | | | | | | | |
| B.Eng Electrical & Electronic | 9 | 100.0 | 8 | 88.9 | | | 1 | 11.1 | | | | | | | | |
| B.Eng E.E.S.E. | 4 | 100.0 | 4 | 100.0 | | | | | | | | | | | | |
| B.Eng Industrial & Manufacturing Systems | 2 | 100.0 | 2 | 100.0 | | | | | | | | | | | | |
| B.Eng Mechanical | 8 | 100.0 | 8 | 100.0 | | | | | | | | | | | | |
| LL.B. | 110 | 100.0 | 109 | 99.1 | 1 | 0.9 | | | | | | | | | | |
| B.Sc. | 58 | 100.0 | 53 | 91.4 | 2 | 3.4 | | | 1 | 1.7 | 2 | 3.4 | | | | |
| B.B.A.(Acc. & Fin.) | 1 | 100.0 | 1 | 100.0 | | | | | | | | | | | | |
| B.Soc.Sc. | 18 | 100.0 | 16 | 88.9 | 1 | 5.6 | | | | | | | | | 1 | 5.6 |
| B.S.W. | 1 | 100.0 | 1 | 100.0 | | 0.0 | | | | | | | | | | |
| B.Econ. | 6 | 100.0 | 5 | 83.3 | 1 | 16.7 | | | | | | | | | | |
| B.Finance | 2 | 100.0 | 1 | 50.0 | 1 | 50.0 | | | | | | | | | | |
| TOTAL | 300 | 100.0 | 276 | 92.0 | 12 | 4.0 | 2 | 0.7 | 2 | 0.7 | 2 | 0.7 | 5 | 1.7 | 1 | 0.3 |

^{*} This table excludes M.B.,B.S. & B.D.S. graduates.

^{**} No Response = 39

23. SOURCE OF FINANCE FOR FURTHER STUDIES (1997 BACHELOR'S DEGREE)

| | To | otal | Own | Fund | Tea | ching | Full Sch | nolarship | Schola | rship + | Schol | arship + | Grant | + Loan |
|--|-----|-------|-----|-------|--------|----------|----------|-----------|--------|---------|----------|--------------|-------|--------|
| Curriculum | | | | | Assist | antship/ | | | Own | Fund | Teaching | g Assistant- | | |
| | | | | | Stude | entship | | | | | Ship/S | tudentship | | |
| | No. | % | No. | % | No. | % | No. | % | No. | % | No. | % | No. | % |
| B.A.(Arch.Studies) | 6 | 100.0 | 6 | 100.0 | | | | | | | | | | |
| B.A. | 54 | 100.0 | 17 | 31.5 | 21 | 38.9 | 4 | 7.4 | 1 | 1.9 | | | 11 | 20.4 |
| B.Sc.(Comp.Sc.) | 3 | 100.0 | | | 3 | 100.0 | | | | | | | | |
| B.Eng Civil & Structural | 2 | 100.0 | | | 2 | 100.0 | | | | | | | | |
| B.Eng Computer | 15 | 100.0 | 1 | 6.7 | 10 | 66.7 | 2 | 13.3 | | | 2 | 13.3 | | |
| B.Eng Electrical & Electronic | 9 | 100.0 | 1 | 11.1 | 7 | 77.8 | | | | | 1 | 11.1 | | |
| B.Eng E.E.S.E. | 4 | 100.0 | | | 4 | 100.0 | | | | | | | | |
| B.Eng Industrial & Manufacturing Systems | 2 | 100.0 | | | 2 | 100.0 | | | | | | | | |
| B.Eng Mechanical | 8 | 100.0 | 1 | 12.5 | 7 | 87.5 | | | | | | | | |
| LL.B. | 108 | 100.0 | 82 | 75.9 | 1 | 0.9 | 3 | 2.8 | | | | | 22 | 20.4 |
| B.Sc. | 58 | 100.0 | 14 | 24.1 | 34 | 58.6 | | | | | 2 | 3.4 | 8 | 13.8 |
| B.B.A.(Acc. & Fin.) | 1 | 100.0 | 1 | 100.0 | | | | | | | | | | |
| B.Soc.Sc. | 18 | 100.0 | 6 | 33.3 | 12 | 66.7 | | | | | | | | |
| B.S.W. | 1 | 100.0 | | | | | | | 1 | 100.0 | | | | |
| B.Econ. | 6 | 100.0 | 4 | 66.7 | 1 | 16.7 | | | | | | | 1 | 16.7 |
| B.Finance | 2 | 100.0 | 1 | 50.0 | 1 | 50.0 | | | | | | | | |
| TOTAL | 297 | 100.0 | 134 | 45.1 | 105 | 35.4 | 9 | 3.0 | 2 | 0.7 | 5 | 1.7 | 42 | 14.1 |

^{*} This table excludes M.B.,B.S. & B.D.S. graduates.

^{**} No Response = 42

